

#### **NYLON RESIN**

Common features of Zytel® nylon resin include mechanical and physical properties such as high mechanical strength, excellent balance of stiffness and toughness, good high temperature performance, good electrical and flammability properties, good abrasion and chemical resistance. In addition, Zytel® nylon resins are available in different modified and reinforced grades to create a wide range of products with tailored properties for specific processes and end-uses. Zytel® nylon resin, including most flame retardant grades, offer the ability to be coloured.

The good melt stability of Zytel® nylon resin normally enables the recycling of properly handled production waste. If recycling is not possible, DuPont recommends, as the preferred option, incineration with energy recovery (-31k)/g of base polymer) in appropriately equipped installations. For disposal, local regulations have to be observed.

Zytel® nylon resin typically is used in demanding applications in the automotive, furniture, domestic appliances, sporting goods and construction industry.

Zytel® 70G13HS1L NC010 is a 13% glass fiber reinforced, heat stabilised polyamide 66 resin for injection moulding.

#### Product information

Resin Identification Part Marking Code ISO designation	>PA66-GF13<	PA66-GF13 >PA66-GF13< ISO 16396-PA66,GF13,M1GHNR,S14-050	
Rheological properties Viscosity number Moulding shrinkage, parallel Moulding shrinkage, normal [1]: formic acid	dry/cond. 137/* <sup>[1]</sup> 0.7/- 1.2/-	cm³/g % %	ISO 307, 1157, 1628 ISO 294-4, 2577 ISO 294-4, 2577
Typical mechanical properties  Tensile Modulus	dry/cond. 5500/3500	MPa	ISO 527-1/-2
Stress at break	120/75	MPa	ISO 527-1/-2
Strain at break	3/13	%	ISO 527-1/-2
Flexural Modulus	4900/2900	MPa	ISO 178
Flexural Strength	190/100	MPa	ISO 178
Flexural Stress at 3.5%	165/90	MPa	ISO 178
Tensile creep modulus, 1h	*/3300	MPa	ISO 899-1
Tensile creep modulus, 1000h	*/2200	MPa	ISO 899-1
Charpy impact strength, 23°C	32/70	kJ/m²	ISO 179/1eU
Charpy impact strength, -30°C	30/30	kJ/m²	ISO 179/1eU
Charpy notched impact strength, 23°C	5/6	kJ/m²	ISO 179/1eA
Charpy notched impact strength, -30°C	-/4	kJ/m²	ISO 179/1eA
Charpy notched impact strength, -40°C	4.5/-	kJ/m²	ISO 179/1eA
Izod notched impact strength, 23°C	4.5/4	kJ/m²	ISO 180/1A
Izod notched impact strength, -30°C	4.5/3	kJ/m²	ISO 180/1A

Revised: 2021-02-19 Page: 1 of 10



#### **NYLON RESIN**

Izod notched impact strength, -40°C Izod impact strength, 23°C Izod impact strength, -30°C Poisson's ratio	4.5/3 40/55 35/28 0.35/0.37	kJ/m² kJ/m² kJ/m² -	ISO 180/1A ISO 180/1U ISO 180/1U
Thermal properties	dry/cond.		
Melting temperature, 10°C/min	262/*	°C	ISO 11357-1/-3
Glass transition temperature, 10°C/min	80/-	°C	ISO 11357-1/-2
Temp. of deflection under load, 1.8 MPa	235/*	°C	ISO 75-1/-2
Temp. of deflection under load, 0.45 MPa	255/*	°C	ISO 75-1/-2
Ball pressure test	220/-	°C	IEC 60695-10-2
CLTE, Parallel, -40-23°C	42/*	E-6/K	ISO 11359-1/-2
Coeff. of linear therm. expansion, parallel	40/*	E-6/K	ISO 11359-1/-2
CLTE, Parallel, 55-160°C	26/*	E-6/K	ISO 11359-1/-2
CLTE, Normal, -40-23°C	77/*	E-6/K	ISO 11359-1/-2
Coeff. of linear therm. expansion, normal	93/*	E-6/K	ISO 11359-1/-2
Coeff. of linear therm. expansion, Normal, 55-160°C	149/*	E-6/K	ISO 11359-1/-2
Thermal conductivity of melt	0.16	W/(m K)	
Eff. thermal diffusivity	8.5E-8	m²/s	
Spec. heat capacity of melt	2370	J/(kg K)	
RTI, electrical, 0.75mm	140	°C	UL 746B
RTI, electrical, 1.5mm	140	°C	UL 746B
RTI, electrical, 3mm	140	°C °C	UL 746B
RTI, impact, 0.75mm	125 125	°C	UL 746B UL 746B
RTI, impact, 1.5mm RTI, impact, 3mm	125	°C	UL 746B
RTI, strength, 0.75mm	140	°C	UL 746B
RTI, strength, 1.5mm	140/*	°C	UL 746B
RTI, strength, 3mm	140	°C	UL 746B
Kin, sa engan, simi		C	027105
Flammability	dry/cond.		
Burning Behav. at 1.5mm nom. thickn.	HB/*	class	IEC 60695-11-10
Thickness tested	1.5/*	mm	IEC 60695-11-10
UL recognition	yes/*	-	UL 94
Burning Behav. at thickness h	HB/*	class	IEC 60695-11-10
Thickness tested	0.71/*	mm	IEC 60695-11-10
UL recognition	yes/*	-	UL 94
Glow Wire Flammability Index, 0.75mm	650/- <sup>[DS]</sup>	°C	IEC 60695-2-12
Glow Wire Flammability Index, 1.5mm	650/- <sup>[DS]</sup>	°C	IEC 60695-2-12
Glow Wire Flammability Index, 3mm	800/- <sup>[DS]</sup>	°C	IEC 60695-2-12
Glow Wire Ignition Temperature, 0.75mm	675/- <sup>[DS]</sup>	°C	IEC 60695-2-13
FMVSS Class	В	-	ISO 3795 (FMVSS 302)
Burning rate, Thickness 1 mm	26	mm/min	ISO 3795 (FMVSS 302)
[DS]: Derived from similar grade			

Revised: 2021-02-19 Page: 2 of 10



**VDA 277** 

# Zytel® 70G13HS1L NC010

#### NYI ON RESIN

Electrical properties	dry/cond.		
Dissipation factor, 100Hz	70/2400	E-4	IEC 62631-2-1
Dissipation factor, 1MHz	70/2400	E-4	IEC 62631-2-1
Volume resistivity	>1E13/-	Ohm.m	IEC 62631-3-1
Other properties	dry/cond.		
Humidity absorption, 2mm	2.2/*	%	Sim. to ISO 62
Water absorption, 2mm	7.6/*	%	Sim. to ISO 62
Density	1230/-	kg/m³	ISO 1183
Water Absorption, Immersion 24h	1.7/* <sup>[2]</sup>	%	Sim. to ISO 62
[2]: 3.2mm wall thickness			
VDA Properties			

6 μgC/g

#### Injection

Emission of organic compounds

Drying Recommended	yes	
Drying Temperature	80	°C
Drying Time, Dehumidified Dryer	2 - 4	h
Processing Moisture Content	≤0.2	%
Melt Temperature Optimum	295	°C
Min. melt temperature	285	°C
Max. melt temperature	305	°C
Max. screw tangential speed	0.2	m/s
Mold Temperature Optimum	100	°C
Min. mould temperature	70	°C
Max. mould temperature	120	°C
Hold pressure range	50 - 100	MPa
Hold pressure time	3	s/mm
Ejection temperature	210	°C

#### Characteristics

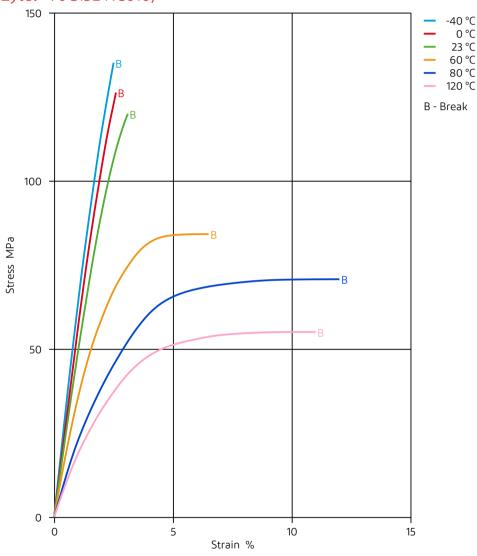
Additives Release agent

Revised: 2021-02-19 Page: 3 of 10



**NYLON RESIN** 

Stress-strain (dry) (measured on Zytel® 70G13L NC010)

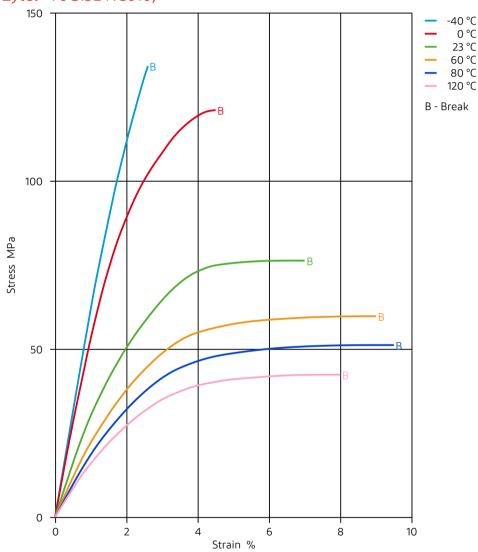


Revised: 2021-02-19 Page: 4 of 10



**NYLON RESIN** 

Stress-strain (cond.) (measured on Zytel® 70G13L NC010)

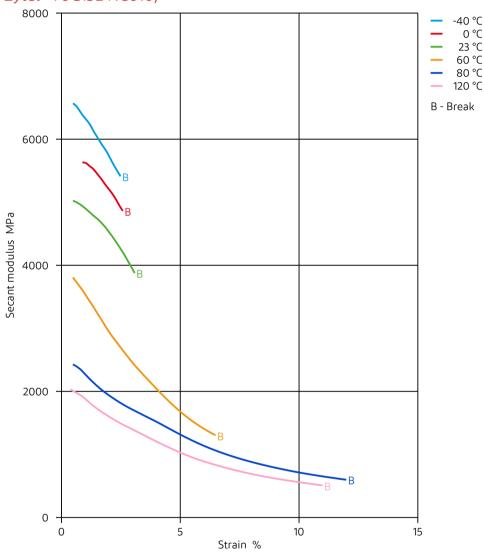


Revised: 2021-02-19 Page: 5 of 10



**NYLON RESIN** 

Secant modulus-strain (dry) (measured on Zytel® 70G13L NC010)

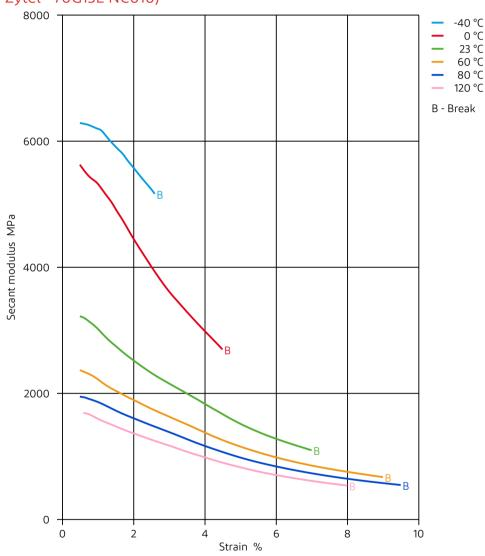


Revised: 2021-02-19 Page: 6 of 10



**NYLON RESIN** 

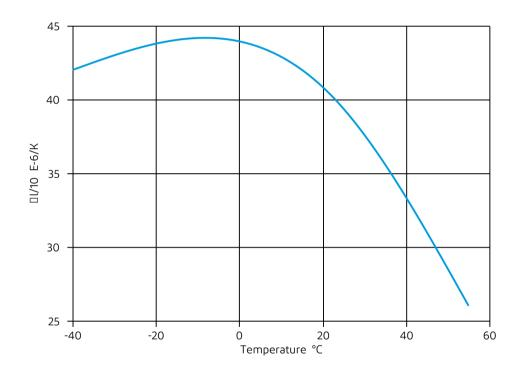
Secant modulus-strain (cond.) (measured on Zytel® 70G13L NC010)



Revised: 2021-02-19 Page: 7 of 10



Coeff. of linear thermal expansion



Revised: 2021-02-19 Page: 8 of 10



#### **NYLON RESIN**

#### Chemical Media Resistance

#### Acids

- ✓ Acetic Acid (5% by mass), 23°C
- ✓ Citric Acid solution (10% by mass), 23°C
- ✓ Lactic Acid (10% by mass), 23°C
- X Hydrochloric Acid (36% by mass), 23°C
- X Nitric Acid (40% by mass), 23°C
- X Sulfuric Acid (38% by mass), 23°C
- X Sulfuric Acid (5% by mass), 23°C
- X Chromic Acid solution (40% by mass), 23°C

#### Bases

- X Sodium Hydroxide solution (35% by mass), 23°C
- ✓ Sodium Hydroxide solution (1% by mass), 23°C
- ✓ Ammonium Hydroxide solution (10% by mass), 23°C

#### **Alcohols**

- ✓ Isopropyl alcohol, 23°C
- ✓ Methanol, 23°C
- ✓ Ethanol, 23°C

#### Hydrocarbons

- ✓ n-Hexane, 23°C
- ✓ Toluene, 23°C
- ✓ iso-Octane, 23°C

#### Ketones

✓ Acetone, 23°C

#### Ethers

✓ Diethyl ether, 23°C

#### Mineral oils

- ✓ SAE 10W40 multigrade motor oil, 23°C
- ✓ SAE 10W40 multigrade motor oil, 130°C
- ✓ SAE 80/90 hypoid-gear oil, 130°C
- ✓ Insulating Oil, 23°C

#### Standard Fuels

- ✓ ISO 1817 Liquid 1 E5, 60°C
- ✓ ISO 1817 Liquid 2 M15E4, 60°C
- ✓ ISO 1817 Liquid 3 M3E7, 60°C
- ✓ ISO 1817 Liquid 4 M15, 60°C
- ✓ Standard fuel without alcohol (pref. ISO 1817 Liquid C), 23°C
- ✓ Standard fuel with alcohol (pref. ISO 1817 Liquid 4), 23°C
- ✓ Diesel fuel (pref. ISO 1817 Liquid F), 23°C
- ✓ Diesel fuel (pref. ISO 1817 Liquid F), 90°C
- ✓ Diesel fuel (pref. ISO 1817 Liquid F), >90°C

Revised: 2021-02-19 Page: 9 of 10



#### **NYLON RESIN**

#### Salt solutions

- ✓ Sodium Chloride solution (10% by mass), 23°C
- X Sodium Hypochlorite solution (10% by mass), 23°C
- ✓ Sodium Carbonate solution (20% by mass), 23°C
- ✓ Sodium Carbonate solution (2% by mass), 23°C
- X Zinc Chloride solution (50% by mass), 23°C

#### Other

- ✓ Ethyl Acetate, 23°C
- X Hydrogen peroxide, 23°C
- ✓ DOT No. 4 Brake fluid, 130°C
- ✓ Ethylene Glycol (50% by mass) in water, 108°C
- ✓ 1% nonylphenoxy-polyethyleneoxy ethanol in water, 23°C
- ✓ 50% Oleic acid + 50% Olive Oil, 23°C
- ✓ Water, 23°C
- ✓ Water, 90°C
- X Phenol solution (5% by mass), 23°C

#### Symbols used:

✓ possibly resistant

Defined as: Supplier has sufficient indication that contact with chemical can be potentially accepted under the intended use conditions and expected service life. Criteria for assessment have to be indicated (e.g. surface aspect, volume change, property change).

🗶 not recommended - see explanation

Defined as: Not recommended for general use. However, short-term exposure under certain restricted conditions could be acceptable (e.g. fast cleaning with thorough rinsing, spills, wiping, vapor exposure).

Revised: 2021-02-19 Page: 10 of 10

#### dupont.com

The information set forth herein is furnished free of charge, is based on technical data that DuPont believes to be reliable, and represents typical values that fall within the normal range of properties. This information relates only to the specific material designated and may not be valid for such material used in combination with other materials or in other processes. It is intended for use by persons having technical skill, at their own discretion and risk. This information should not be used to establish specification limits nor used alone as the basis of design. Handling precaution information is given with the understanding that those using it will satisfy themselves that their particular conditions of use present no health or safety hazards and comply with applicable law. Since conditions of product use and disposal are outside our control, we make no warranties, express or implied, and assume no liability in connection with any use of this information. As with any product, evaluation under end-use conditions prior to specification is essential. Nothing herein is to be taken as a license to operate or a recommendation to infringe on patents.

CAUTION: Do not use DuPont materials in medical applications involving implantation in the human body or contact with internal body fluids or tissues unless the material has been provided from DuPont under a written contract or other acknowledgement that is consistent with the DuPont policy regarding medical applications and expressly acknowledges the contemplated use. For further information, please contact your DuPont representative.

DuPont's sole warranty is that our products will meet our standard sales specifications in effect at the time of shipment. Your exclusive remedy for breach of such warranty is limited to refund of purchase price or replacement of any product shown to be other than as warranted. TO THE FULLEST EXTENT PERMITTED BY APPLICABLE LAW, DUPONT SPECIFICALLY DISCLAIMS ANY OTHER EXPRESS OR IMPLIED WARRANTY OF FITNESS FOR A PARTICULAR PURPOSE, MERCHANTABILITY, OR NON-INFRINGEMENT. DUPONT DISCLAIMS LIABILITY FOR ANY SPECIAL, INCIDENTAL, OR CONSEQUENTIAL DAMAGES.