

### THERMOPI ASTIC POLYESTER RESIN

Common features of Rynite® thermoplastic polyester include mechanical and physical properties such as excellent balance of strength and stiffness, dimensional stability, creep resistance, heat resistance, high surface gloss and good inherent electrical properties at elevated temperature. It can be processed over a broad temperature range and has excellent flow properties.

Rynite® thermoplastic polyester resins are typically used in demanding applications in the automotive, electrical and electronics, appliances where they successfully replace metals and thermosets, as well as other thermoplastic polymers.

If recycling is not possible, DuPont recommends, as the preferred option, incineration with energy recovery (-30 kJ/g of base polymer) in appropriately equipped installations. For disposal, local regulations have to be observed.

Rynite® 530 NC010 is a 30% glass reinforced modified polyethylene terephthalate resin.

#### Product information

Resin Identification	PE1-GF30	ISO 1043
Part Marking Code	>PET-GF30<	ISO 11469

### Rheological properties

Viscosity number	55 cm³/g	ISO 307, 1157, 1628
Moulding shrinkage, parallel	0.2 %	ISO 294-4, 2577
Moulding shrinkage, normal	0.8 %	ISO 294-4, 2577
Postmoulding shrinkage, normal, 48h at 80°C	0.45 %	ISO 294-4
Postmoulding shrinkage, parallel, 48h at 80°C	0.1 %	ISO 294-4

#### Typical mechanical properties

Typical meeromest properties			
Tensile Modulus	11000	MPa	ISO 527-1/-2
Stress at break	158	MPa	ISO 527-1/-2
Strain at break	2.5	%	ISO 527-1/-2
Flexural Modulus	8950	MPa	ISO 178
Flexural Strength	230	MPa	ISO 178
Compressive strength	230	MPa	ISO 604
Tensile creep modulus, 1h	10800	MPa	ISO 899-1
Tensile creep modulus, 1000h	8800	MPa	ISO 899-1
Charpy impact strength, 23°C	60	kJ/m²	ISO 179/1eU
Charpy impact strength, -30°C	45	kJ/m²	ISO 179/1eU
Charpy notched impact strength, 23°C	11	kJ/m²	ISO 179/1eA
Charpy notched impact strength, -30°C	11	kJ/m²	ISO 179/1eA
Charpy notched impact strength, -40°C	10	kJ/m²	ISO 179/1eA
Hardness, Rockwell, M-scale	100	-	ISO 2039-2
Hardness, Rockwell, R-scale	120	-	ISO 2039-2
Ball indentation hardness, H 961/30	221	MPa	ISO 2039-1

Revised: 2020-06-18 Page: 1 of 10



## THERMOPLASTIC POLYESTER RESIN

Poisson's ratio	0.34 -	
Thermal properties		
Melting temperature, 10°C/min	252 °C	ISO 11357-1/-3
Temp. of deflection under load, 1.8 MPa	224 °C	ISO 75-1/-2
Temp. of deflection under load, 0.45 MPa	245 °C	ISO 75-1/-2
Vicat softening temperature, 50°C/h, 50N	230 °C	ISO 306
CLTE, Parallel, -40-23°C	22 E-6/K	ISO 11359-1/-2
Coeff. of linear therm. expansion, parallel	10 E-6/K	ISO 11359-1/-2
CLTE, Parallel, 55-160°C	4 E-6/K	ISO 11359-1/-2
CLTE, Normal, -40-23°C	67 E-6/K	ISO 11359-1/-2
Coeff. of linear therm. expansion, normal	81 E-6/K	ISO 11359-1/-2
Coeff. of linear therm. expansion, Normal, 55-160°C	107 E-6/K	ISO 11359-1/-2
Thermal conductivity solid	0.29 W/(m K)	,
Eff. thermal diffusivity	1.3E-7 m <sup>2</sup> /s	
RTI, electrical, 0.75mm	140 °C	UL 746B
RTI, electrical, 1.5mm	140 °C	UL 746B
RTI, electrical, 3mm	140 °C	UL 746B
RTI, electrical, 6mm	140 °C	UL 746B
RTI, impact, 0.75mm	140 °C	UL 746B
RTI, impact, 1.5mm	140 °C	UL 746B
RTI, impact, 3mm	140 °C	UL 746B
RTI, impact, 6mm	140 °C	UL 746B
RTI, strength, 0.75mm	140 °C	UL 746B
RTI, strength, 1.5mm	140 °C	UL 746B
RTI, strength, 3mm	140 °C	UL 746B
RTI, strength, 6mm	140 °C	UL 746B
Flammability		
Burning Behav. at 1.5mm nom. thickn.	HB class	IEC 60695-11-10
Thickness tested	1.5 mm	IEC 60695-11-10
UL recognition	yes -	UL 94
Burning Behav. at thickness h	HB class	IEC 60695-11-10
Thickness tested	0.75 mm	IEC 60695-11-10
UL recognition	yes -	UL 94
Oxygen index	20 %	ISO 4589-1/-2
Glow Wire Flammability Index, 2mm	750 °C	IEC 60695-2-12
Glow Wire Flammability Index, 3mm	750 °C	IEC 60695-2-12
Glow Wire Ignition Temperature, 2mm	825 °C	IEC 60695-2-13
Glow Wire Ignition Temperature, 3mm	825 °C	IEC 60695-2-13
Glow Wire Temperature, No Flame, 1mm	750 °C	IEC 60335-1
Glow Wire Temperature, No Flame, 1.5mm	750 °C	IEC 60335-1
Glow Wire Temperature, No Flame, 2mm	750 °C	IEC 60335-1
Glow Wire Temperature, No Flame, 3mm	825 °C	IEC 60335-1

Revised: 2020-06-18 Page: 2 of 10



### THERMOPLASTIC POLYESTER RESIN

FMVSS Class	В -	ISO 3795 (FMVSS 302)
Burning rate, Thickness 1 mm	38 mm/min	ISO 3795 (FMVSS 302)
Electrical properties		
Relative permittivity, 100Hz	4.2 -	IEC 62631-2-1
Relative permittivity, 1MHz	3.8 -	IEC 62631-2-1
Dissipation factor, 100Hz	130 E-4	IEC 62631-2-1
Dissipation factor, 1MHz	70 E-4	IEC 62631-2-1
Volume resistivity	1E13 Ohm.m	IEC 62631-3-1
Surface resistivity	1E14 Ohm	IEC 62631-3-2
Electric strength	32 kV/mm	IEC 60243-1
Comparative tracking index	250 -	IEC 60112
Comparative tracking index	2 PLC	UL 746A
Other properties		
Humidity absorption, 2mm	0.2 %	Sim. to ISO 62
Water absorption, 2mm	0.7 %	Sim. to ISO 62
Density	1560 kg/m³	ISO 1183
Water Absorption, Immersion 24h	0.05 %	Sim. to ISO 62
VDA Properties		
Emission of organic compounds	16 µgC/g	VDA 277
Odour	3 class	VDA 270
Fogging, G-value (condensate)	mg	ISO 6452
Injection		

### Injection

Drying Recommended	yes
Drying Temperature	120 °C
Drying Time, Dehumidified Dryer	4-6 h
Processing Moisture Content	≤0.02 <sup>[1]</sup> %
Melt Temperature Optimum	285 °C
Min. melt temperature	280 °C
Max. melt temperature	300 °C
Max. screw tangential speed	0.2 m/s
Mold Temperature Optimum	130 °C
Min. mould temperature	120 °C
Max. mould temperature	140 <sup>[2]</sup> °C
Hold pressure range	≥80 MPa
Hold pressure time	4 s/mm
Back pressure	As low as MPa
	possible
Ejection temperature	170 °C

[1]: At levels above 0.02%, strength and toughness will decrease, even though parts may not exhibit surface defects.

[2]: (6mm - 1mm thickness)

Revised: 2020-06-18 Page: 3 of 10



### THERMOPLASTIC POLYESTER RESIN

#### Characteristics

Additives Release agent

Additional Information

Injection molding

When lower mold temperatures are used, the initial warpage and shrinkage will be lower, but the surface appearance will be poorer and the dimensional

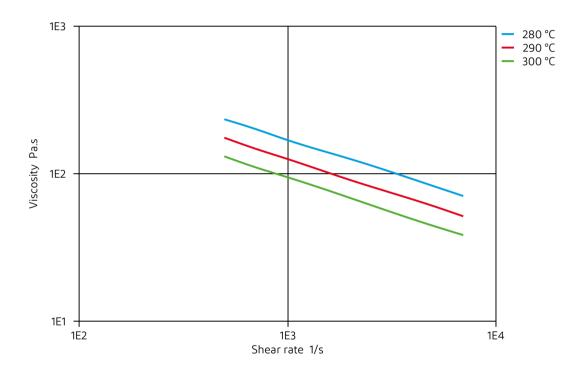
change may be greater when parts are subsequently heated.

Revised: 2020-06-18 Page: 4 of 10



## THERMOPLASTIC POLYESTER RESIN

Viscosity-shear rate

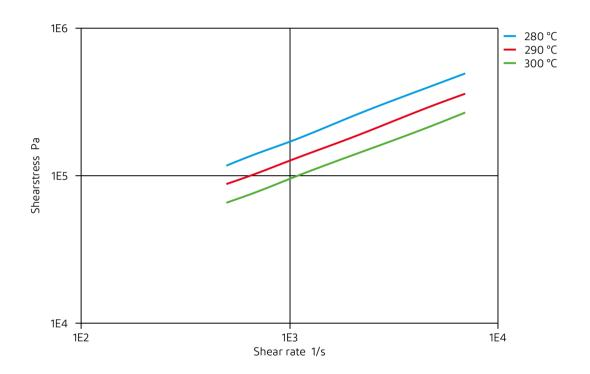


Revised: 2020-06-18 Page: 5 of 10



## THERMOPLASTIC POLYESTER RESIN

Shearstress-shear rate

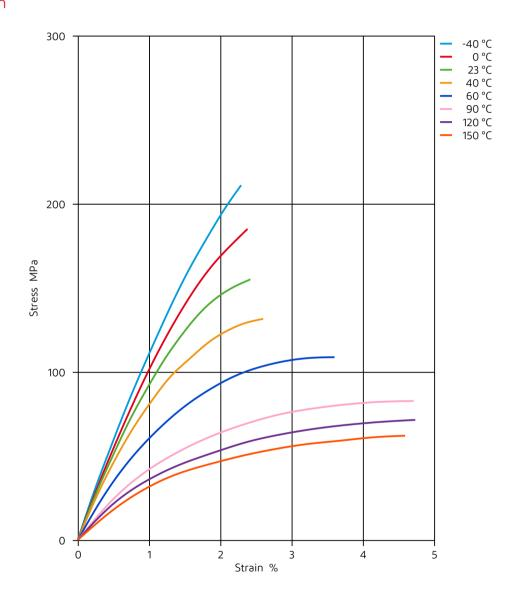


Revised: 2020-06-18 Page: 6 of 10



## THERMOPLASTIC POLYESTER RESIN

### Stress-strain

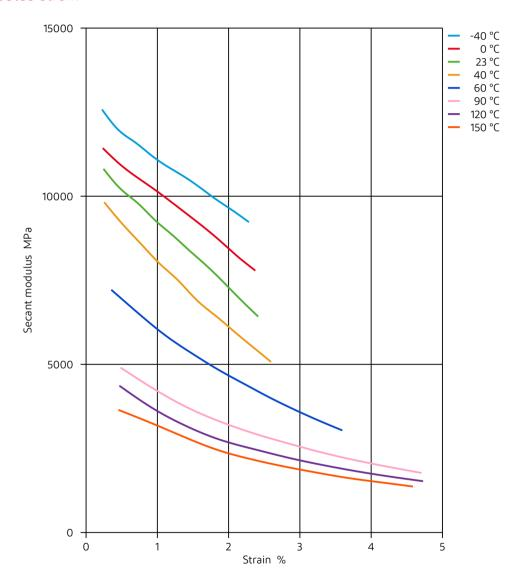


Revised: 2020-06-18 Page: 7 of 10



### THERMOPLASTIC POLYESTER RESIN

### Secant modulus-strain

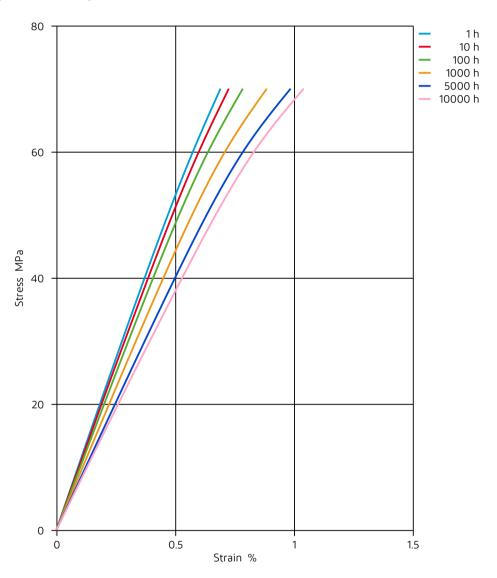


Revised: 2020-06-18 Page: 8 of 10



## THERMOPLASTIC POLYESTER RESIN

Stress-strain (isochronous) 23°C

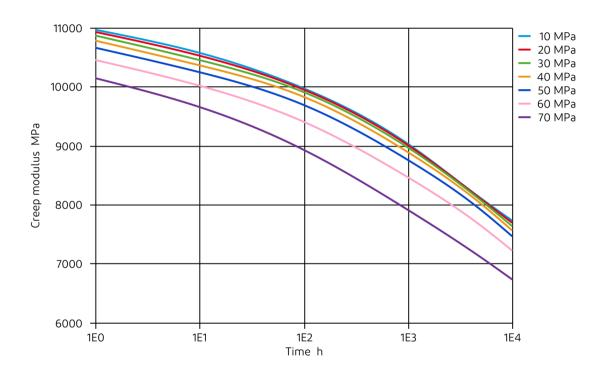


Revised: 2020-06-18 Page: 9 of 10



### THERMOPLASTIC POLYESTER RESIN

Creep modulus-time 23°C



Revised: 2020-06-18 Page: 10 of 10

#### dupont.com

The information set forth herein is furnished free of charge, is based on technical data that DuPont believes to be reliable, and represents typical values that fall within the normal range of properties. This information relates only to the specific material designated and may not be valid for such material used in combination with other materials or in other processes. It is intended for use by persons having technical skill, at their own discretion and risk. This information should not be used to establish specification limits nor used alone as the basis of design. Handling precaution information is given with the understanding that those using it will satisfy themselves that their particular conditions of use present no health or safety hazards and comply with applicable law. Since conditions of product use and disposal are outside our control, we make no warranties, express or implied, and assume no liability in connection with any use of this information. As with any product, evaluation under end-use conditions prior to specification is essential. Nothing herein is to be taken as a license to operate or a recommendation to infringe on patents.

CAUTION: Do not use DuPont materials in medical applications involving implantation in the human body or contact with internal body fluids or tissues unless the material has been provided from DuPont under a written contract or other acknowledgement that is consistent with the DuPont policy regarding medical applications and expressly acknowledges the contemplated use. For further information, please contact your DuPont representative.

DuPont's sole warranty is that our products will meet our standard sales specifications in effect at the time of shipment. Your exclusive remedy for breach of such warranty is limited to refund of purchase price or replacement of any product shown to be other than as warranted. TO THE FULLEST EXTENT PERMITTED BY APPLICABLE LAW, DUPONT SPECIFICALLY DISCLAIMS ANY OTHER EXPRESS OR IMPLIED WARRANTY OF FITNESS FOR A PARTICULAR PURPOSE, MERCHANTABILITY, OR NON-INFRINGEMENT. DUPONT DISCLAIMS LIABILITY FOR ANY SPECIAL, INCIDENTAL, OR CONSEQUENTIAL DAMAGES.

DuPont™, the DuPont Oval Logo, and all trademarks and service marks denoted with ™, SM or ® are owned by affiliates of DuPont de Nemours, Inc. unless otherwise noted. © 2021 DuPont. All rights reserved.