

ISO 1043

Delrin® 100CPE NC010

ACFTAL RESIN

Common features of Delrin® acetal resins include mechanical and physical properties such as high mechanical strength and rigidity, excellent fatigue and impact resistance, as well as resistance to moisture, gasoline, lubricants, solvents, and many other neutral chemicals. Delrin® acetal resins also have excellent dimensional stability and good electrical insulating characteristics. They are naturally resilient, self-lubricating, and available in a variety of colors and speciality grades.

Delrin® acetal resin typically is used in demanding applications in the automotive, domestic appliances, sports, industrial engineering, electronics, and consumer goods industries.

Delrin® 100CPE is a high viscosity acetal homopolymer for use in easy-to-fill moulds with very low VOC emissions. Delrin® 100CPE provides optimum mechanical performance with its excellent combination of toughness and strength with improved processing, thermal stability and productivity for injection moulding.

POM

Product information

Resin Identification

Part Marking Code	>POM<		ISO 11469
Rheological properties			
Melt volume-flow rate	1.9	cm³/10min	ISO 1133
Melt mass-flow rate	2.3	g/10min	ISO 1133
Temperature	190 °	°C	ISO 1133
Load	2.16	kg	ISO 1133
Melt mass-flow rate, Temperature	190 °	°C	ISO 1133
Melt mass-flow rate, Load	2.16	kg	ISO 1133
Moulding shrinkage, parallel	2.2	%	ISO 294-4, 2577
Moulding shrinkage, normal	1.9 '	%	ISO 294-4, 2577
Typical mechanical properties			
Tensile Modulus	2900 1	MPa	ISO 527-1/-2
Yield stress	71	MPa	ISO 527-1/-2
Yield strain	28 9	%	ISO 527-1/-2
Nominal strain at break	45 9	%	ISO 527-1/-2
Flexural Modulus	2800 I	MPa	ISO 178
Flexural Stress at 3.5%	76 1	MPa	ISO 178
Charpy impact strength, 23°C	N I	kJ/m²	ISO 179/1eU
Charpy impact strength, -30°C	450 I	kJ/m²	ISO 179/1eU
Charpy notched impact strength, 23°C	16 I	kJ/m²	ISO 179/1eA
Charpy notched impact strength, -30°C	13	kJ/m²	ISO 179/1eA
Hardness, Rockwell, M-scale	90 -	-	ISO 2039-2
Hardness, Rockwell, R-scale	120 -	-	ISO 2039-2
Poisson's ratio	0.37 -	-	

Revised: 2021-02-01 Page: 1 of 8



ACETAL RESIN

T 1		100				
Ιn	ern	กลเ	חר	വ	\triangle Γ \uparrow \downarrow	29
		1101	ρ_1	$\mathbf{O}_{\mathbf{P}}$		-

Melting temperature, 10°C/min	178 °C	ISO 11357-1/-3
Temp. of deflection under load, 1.8 MPa	95 °C	ISO 75-1/-2
Temp. of deflection under load, 0.45 MPa	160 °C	ISO 75-1/-2
CLTE, Parallel, -40-23°C	95 E-6/K	ISO 11359-1/-2
Coeff. of linear therm. expansion, parallel	110 E-6/K	ISO 11359-1/-2
CLTE, Normal, -40-23°C	100 E-6/K	ISO 11359-1/-2
Coeff. of linear therm. expansion, normal	100 E-6/K	ISO 11359-1/-2
RTI, electrical, 0.75mm	50 °C	UL 746B
RTI, electrical, 1.5mm	110 °C	UL 746B
RTI, electrical, 3mm	110 °C	UL 746B
RTI, impact, 0.75mm	50 °C	UL 746B
RTI, impact, 1.5mm	85 °C	UL 746B
RTI, impact, 3mm	90 °C	UL 746B
RTI, strength, 0.75mm	50 °C	UL 746B
RTI, strength, 1.5mm	90 °C	UL 746B
RTI, strength, 3mm	95 °C	UL 746B

Flammability

Burning Behav. at 1.5mm nom. thickn.	HB class	IEC 60695-11-10
Thickness tested	1.5 mm	IEC 60695-11-10
UL recognition	yes -	UL 94
Burning Behav. at thickness h	HB class	IEC 60695-11-10
Thickness tested	0.8 mm	IEC 60695-11-10
UL recognition	yes -	UL 94
FMVSS Class	В -	ISO 3795 (FMVSS 302)
Burning rate, Thickness 1 mm	25 mm/min	ISO 3795 (FMVSS 302)

Electrical properties

Relative permittivity, 100Hz	4.1 -	IEC 62631-2-1
Relative permittivity, 1MHz	4 -	IEC 62631-2-1
Dissipation factor, 100Hz	25 E-4	IEC 62631-2-1
Dissipation factor, 1MHz	45 E-4	IEC 62631-2-1
Volume resistivity	>1E13 Ohm.m	IEC 62631-3-1
Surface resistivity	6E14 Ohm	IEC 62631-3-2
Comparative tracking index	600 -	IEC 60112

Other properties

Humidity absorption, 2mm	0.1 %	Sim. to ISO 62
Water absorption, 2mm	1 %	Sim. to ISO 62
Density	1420 kg/m³	ISO 1183
Density of melt	1180 kg/m³	

Revised: 2021-02-01 Page: 2 of 8



ACFTAL RESIN

VDA Properties

Emissions	<2 mg/kg	VDA 275
Emission of organic compounds	0.3 µgC/g	VDA 277
Thermal desorption analysis of organic emissions	0.6 µg/g	VDA 278
Fogging, F-value (refraction)	81 %	ISO 6452
Fogging, G-value (condensate)	1 mg	ISO 6452

Injection

Drying Recommended	yes
Drying Temperature	80 °C
Drying Time, Dehumidified Dryer	2-4 h
Processing Moisture Content	≤0.2 %
Melt Temperature Optimum	205 °C
Min. melt temperature	200 °C
Max. melt temperature	210 °C
Max. screw tangential speed	0.2 m/s
Mold Temperature Optimum	90 °C
Min. mould temperature	80 °C
Max. mould temperature	100 °C
Hold pressure range	90 - 110 MPa
Hold pressure time	8 s/mm
Annealing time, optional	30 ^[1] min/mm
Annealing temperature	160 °C
[1]: 30 min + 5 min/mm of thickness	

Extrusion

Drying Temperature	75 - 85 °C
Drying Time, Dehumidified Dryer	2-4 h
Processing Moisture Content	≤0.2 %
Melt Temperature Optimum	200 °C
Melt Temperature Range	195 - 205 °C

Additional Information

Injection molding

Drying is recommended, but not necessary for newly opened packaging stored in a dry location.

Follow the drying guidelines above in the following cases:

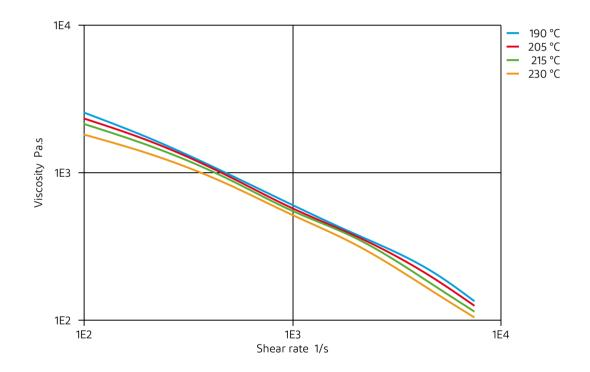
- · If moisture is above the Processing Moisture Content recommendation,
- · When a resin container is damaged,
- \cdot $\,$ When the material is not properly stored in a dry place at room temperature, or
- · When packaging stays open for a significant time.

Revised: 2021-02-01 Page: 3 of 8



ACETAL RESIN

Viscosity-shear rate

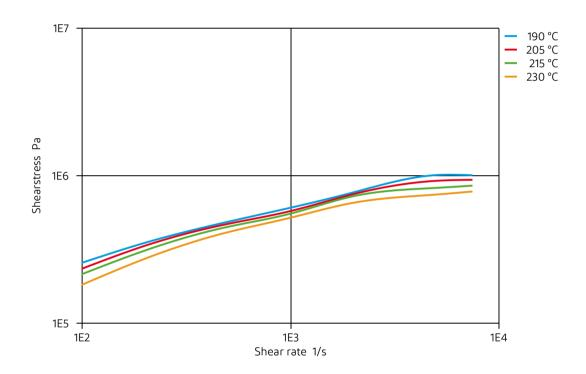


Revised: 2021-02-01 Page: 4 of 8



ACETAL RESIN

Shearstress-shear rate

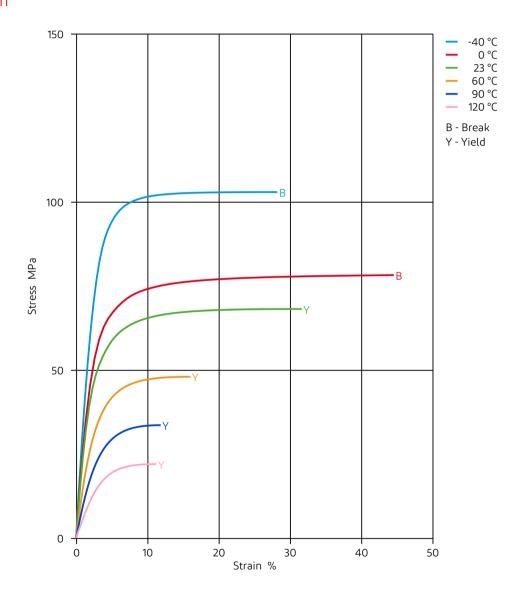


Revised: 2021-02-01 Page: 5 of 8



ACETAL RESIN

Stress-strain

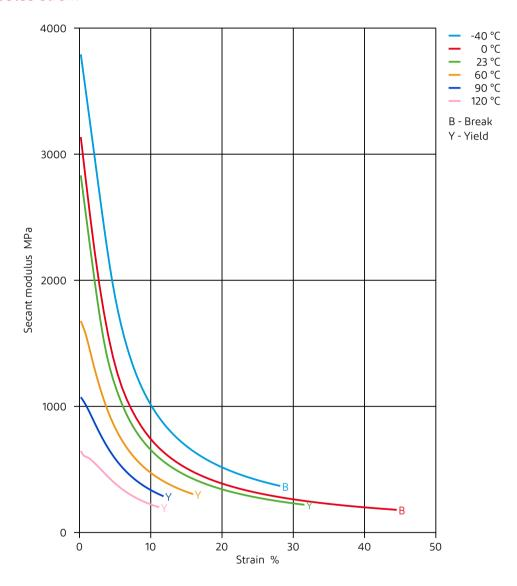


Revised: 2021-02-01 Page: 6 of 8



ACETAL RESIN

Secant modulus-strain

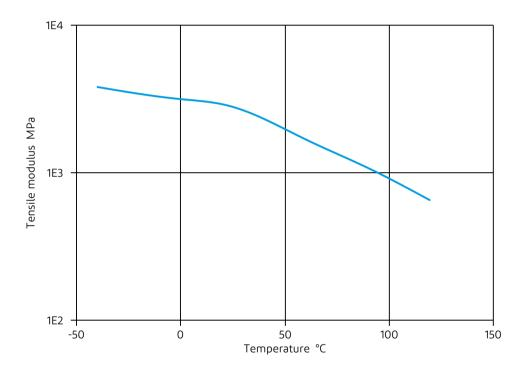


Revised: 2021-02-01 Page: 7 of 8



ACETAL RESIN

Tensile modulus-temperature



Revised: 2021-02-01 Page: 8 of 8

dupont.com

The information set forth herein is furnished free of charge, is based on technical data that DuPont believes to be reliable, and represents typical values that fall within the normal range of properties. This information relates only to the specific material designated and may not be valid for such material used in combination with other materials or in other processes. It is intended for use by persons having technical skill, at their own discretion and risk. This information should not be used to establish specification limits nor used alone as the basis of design. Handling precaution information is given with the understanding that those using it will satisfy themselves that their particular conditions of use present no health or safety hazards and comply with applicable law. Since conditions of product use and disposal are outside our control, we make no warranties, express or implied, and assume no liability in connection with any use of this information. As with any product, evaluation under end-use conditions prior to specification is essential. Nothing herein is to be taken as a license to operate or a recommendation to infringe on patents.

CAUTION: Do not use DuPont materials in medical applications involving implantation in the human body or contact with internal body fluids or tissues unless the material has been provided from DuPont under a written contract or other acknowledgement that is consistent with the DuPont policy regarding medical applications and expressly acknowledges the contemplated use. For further information, please contact your DuPont representative.

DuPont's sole warranty is that our products will meet our standard sales specifications in effect at the time of shipment. Your exclusive remedy for breach of such warranty is limited to refund of purchase price or replacement of any product shown to be other than as warranted. TO THE FULLEST EXTENT PERMITTED BY APPLICABLE LAW, DUPONT SPECIFICALLY DISCLAIMS ANY OTHER EXPRESS OR IMPLIED WARRANTY OF FITNESS FOR A PARTICULAR PURPOSE, MERCHANTABILITY, OR NON-INFRINGEMENT. DUPONT DISCLAIMS LIABILITY FOR ANY SPECIAL, INCIDENTAL, OR CONSEQUENTIAL DAMAGES.

DuPont™, the DuPont Oval Logo, and all trademarks and service marks denoted with ™, SM or ® are owned by affiliates of DuPont de Nemours, Inc. unless otherwise noted. © 2021 DuPont. All rights reserved.