

ISO 1043

ISO 2039-2

Delrin® 100TE NC010

ACFTAL RESIN

Common features of Delrin® acetal resins include mechanical and physical properties such as high mechanical strength and rigidity, excellent fatigue and impact resistance, as well as resistance to moisture, gasoline, lubricants, solvents, and many other neutral chemicals. Delrin® acetal resins also have excellent dimensional stability and good electrical insulating characteristics. They are naturally resilient, self-lubricating, and available in a variety of colors and speciality grades.

Delrin® acetal resin typically is used in demanding applications in the automotive, domestic appliances, sports, industrial engineering, electronics, and consumer goods industries.

Delrin® 100TE is a toughened, high viscosity acetal homopolymer with very low VOC emissions for applications in automotive interiors. Processing methods include injection moulding.

POM-I

113 -

0.41 -

Product information

Resin Identification

Resili identification	POINTI	130 1043
Part Marking Code	>POM-I<	ISO 11469
Rheological properties		
Melt volume-flow rate	2 cm³/10min	ISO 1133
Melt mass-flow rate	2.2 g/10min	ISO 1133
Temperature	190 °C	ISO 1133
Load	2.16 kg	ISO 1133
Melt mass-flow rate, Temperature	190 °C	ISO 1133
Melt mass-flow rate, Load	2.16 kg	ISO 1133
Moulding shrinkage, parallel	1.3 %	ISO 294-4, 2577
Moulding shrinkage, normal	1.5 %	ISO 294-4, 2577
Typical mechanical properties		
Tensile Modulus	1850 MPa	ISO 527-1/-2
Yield stress	54 MPa	ISO 527-1/-2
Yield strain	26 %	ISO 527-1/-2
Nominal strain at break	>50 %	ISO 527-1/-2
Flexural Stress at 3.5%	51 MPa	ISO 178
Charpy impact strength, 23°C	N kJ/m²	ISO 179/1eU
Charpy impact strength, -30°C	N kJ/m²	ISO 179/1eU
Charpy notched impact strength, 23°C	24 kJ/m²	ISO 179/1eA
Charpy notched impact strength, -30°C	13 kJ/m²	ISO 179/1eA
Hardness, Rockwell, M-scale	64.6 -	ISO 2039-2

Revised: 2020-11-19 Page: 1 of 8

Poisson's ratio

Hardness, Rockwell, R-scale



ACETAL RESIN

Thermal properties

Melting temperature, 10°C/min	178 °C	ISO 11357-1/-3
Temp. of deflection under load, 1.8 MPa	71 °C	ISO 75-1/-2
Temp. of deflection under load, 0.45 MPa	126 °C	ISO 75-1/-2
Vicat softening temperature, 50°C/h 10N	173 °C	ISO 306
Coeff. of linear therm. expansion, parallel	120 E-6/K	ISO 11359-1/-2
Coeff. of linear therm. expansion, normal	120 E-6/K	ISO 11359-1/-2

Flammability

FMVSS Class	В -	ISO 3795 (FMVSS 302)
Burning rate, Thickness 1 mm	42 mm/min	ISO 3795 (FMVSS 302)

Other properties

Humidity absorption, 2mm	0.3 %	Sim. to ISO 62
Water absorption, 2mm	0.8 %	Sim. to ISO 62
Density	1370 kg/m³	ISO 1183
Density of melt	1160 kg/m³	

VDA Properties

Emissions	<2 mg/kg	VDA 275

Injection

Drying Recommended Drying Temperature	yes 80	°C
Drying Time, Dehumidified Dryer	4 - 8	h
Processing Moisture Content	≤0.05	%
Melt Temperature Optimum	205	°C
Min. melt temperature	200	°C
Max. melt temperature	210	°C
Max. screw tangential speed	0.2	m/s
Mold Temperature Optimum	50	°C
Min. mould temperature	40	°C
Max. mould temperature	60	°C
Hold pressure range	60 - 80	MPa
Hold pressure time	7.5	s/mm
Annealing time, optional	30	min/mm
Annealing temperature	160	°C

Revised: 2020-11-19 Page: 2 of 8



ACETAL RESIN

Extrusion

Drying Temperature75 - 85 $^{\circ}$ CDrying Time, Dehumidified Dryer2 - 4hProcessing Moisture Content≤0.05 $^{\circ}$ 6Melt Temperature Optimum200 $^{\circ}$ 6Melt Temperature Range195 - 205 $^{\circ}$ 6

Characteristics

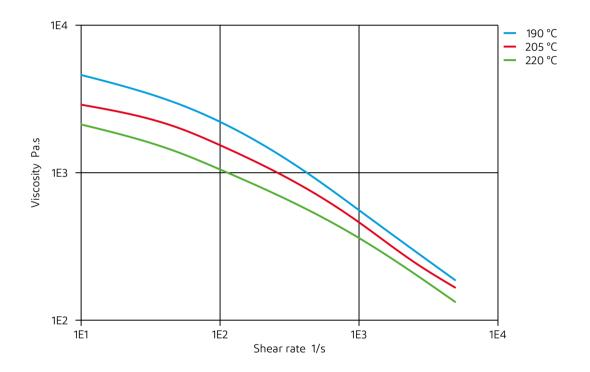
Additives Release agent

Revised: 2020-11-19 Page: 3 of 8



ACETAL RESIN

Viscosity-shear rate

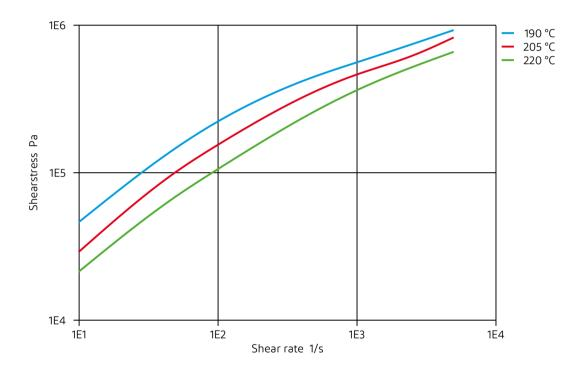


Revised: 2020-11-19 Page: 4 of 8



ACETAL RESIN

Shearstress-shear rate

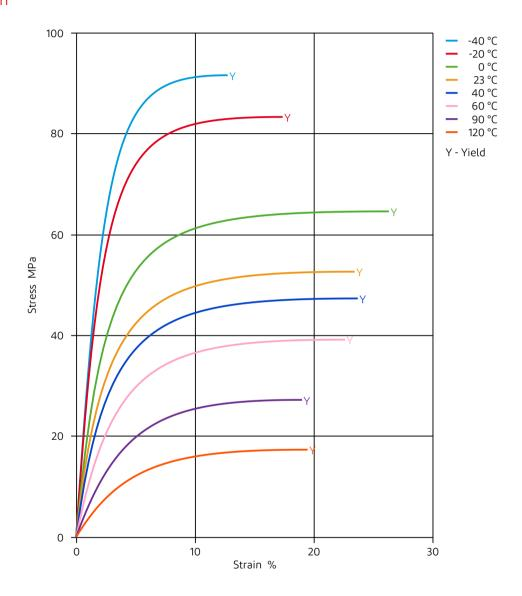


Revised: 2020-11-19 Page: 5 of 8



ACETAL RESIN

Stress-strain

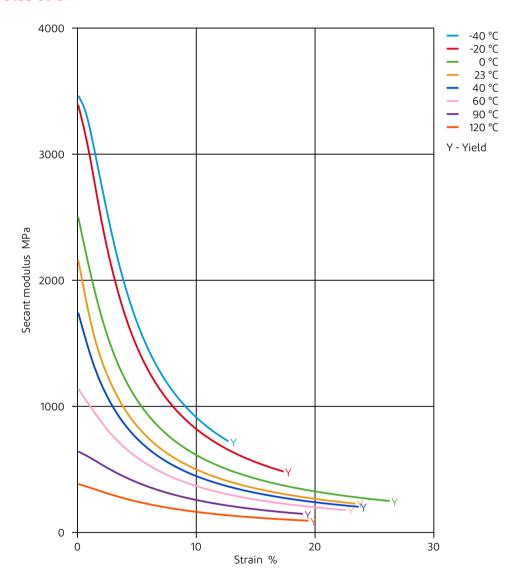


Revised: 2020-11-19 Page: 6 of 8



ACETAL RESIN

Secant modulus-strain

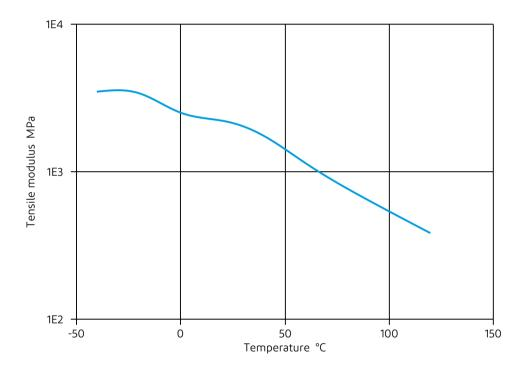


Revised: 2020-11-19 Page: 7 of 8



ACETAL RESIN

Tensile modulus-temperature



Revised: 2020-11-19 Page: 8 of 8

dupont.com

The information set forth herein is furnished free of charge, is based on technical data that DuPont believes to be reliable, and represents typical values that fall within the normal range of properties. This information relates only to the specific material designated and may not be valid for such material used in combination with other materials or in other processes. It is intended for use by persons having technical skill, at their own discretion and risk. This information should not be used to establish specification limits nor used alone as the basis of design. Handling precaution information is given with the understanding that those using it will satisfy themselves that their particular conditions of use present no health or safety hazards and comply with applicable law. Since conditions of product use and disposal are outside our control, we make no warranties, express or implied, and assume no liability in connection with any use of this information. As with any product, evaluation under end-use conditions prior to specification is essential. Nothing herein is to be taken as a license to operate or a recommendation to infringe on patents.

CAUTION: Do not use DuPont materials in medical applications involving implantation in the human body or contact with internal body fluids or tissues unless the material has been provided from DuPont under a written contract or other acknowledgement that is consistent with the DuPont policy regarding medical applications and expressly acknowledges the contemplated use. For further information, please contact your DuPont representative.

DuPont's sole warranty is that our products will meet our standard sales specifications in effect at the time of shipment. Your exclusive remedy for breach of such warranty is limited to refund of purchase price or replacement of any product shown to be other than as warranted. TO THE FULLEST EXTENT PERMITTED BY APPLICABLE LAW, DUPONT SPECIFICALLY DISCLAIMS ANY OTHER EXPRESS OR IMPLIED WARRANTY OF FITNESS FOR A PARTICULAR PURPOSE, MERCHANTABILITY, OR NON-INFRINGEMENT. DUPONT DISCLAIMS LIABILITY FOR ANY SPECIAL, INCIDENTAL, OR CONSEQUENTIAL DAMAGES.