

ISO 1043

# Crastin® HR5315HF NC010

### THERMOPI ASTIC POLYESTER RESIN

Common features of Crastin® thermoplastic polyester resin include mechanical and physical properties such as stiffness and toughness, heat resistance, friction and wear resistance, excellent surface finishes and good colourability. Crastin® thermoplastic polyester resin has excellent electrical insulation characteristics and high arc-resistant grades are available. Many flame retardant grades have UL recognition (class V-0). Crastin® thermoplastic polyester resin typically has high chemical and heat ageing resistance.

The good melt stability of Crastin® thermoplastic polyester resin normally enables the recycling of properly handled production waste.

If recycling is not possible, DuPont recommends, as the preferred option, incineration with energy recovery (-24 kJ/g of base polymer) in appropriately equipped installations. For disposal, local regulations have to be observed.

Crastin® thermoplastic polyester resin typically is used in demanding applications in the electronics, electrical, automotive, mechanical engineering, chemical, domestic appliances and sporting goods industry.

Crastin® HR5315HF is a 15% glass reinforced PBT with high flow (HF), moderately toughened, hydrolysis resistant (HR) resin. Excellent balance of properties between terminal pullout and impact resistance. Developed for USCAR Class 3 and 4 environments.

#### Product information

Resin Identification

Part Marking Code	>PBT-IGF15<	ISO 11469
Rheological properties		
Melt volume-flow rate	12 cm³/10min	ISO 1133
Melt mass-flow rate	27 g/10min	ISO 1133
Temperature	250 °C	ISO 1133
Load	2.16 kg	ISO 1133
Melt mass-flow rate, Temperature	250 °C	ISO 1133
Melt mass-flow rate, Load	2.16 kg	ISO 1133
Viscosity number	95 cm³/g	ISO 307, 1157, 1628
Moulding shrinkage, parallel	0.5 %	ISO 294-4, 2577
Moulding shrinkage, normal	1.1 %	ISO 294-4, 2577
Flow length	430 mm	
Flow length - pressure	80 MPa	
Flow length - width/thickness	2 mm	

PBT-IGF15

Revised: 2019-08-09 Page: 1 of 14



## THERMOPLASTIC POLYESTER RESIN

## Typical mechanical properties

Tensile Modulus	5200 M	ИРа	ISO 527-1/-2
Stress at break	95 M	ИРа	ISO 527-1/-2
Strain at break	3.3 %	<b>/</b> 0	ISO 527-1/-2
Flexural Modulus	4700 M	ИРа	ISO 178
Flexural Strength	150 M	4Pa	ISO 178
Tensile creep modulus, 1h	5000 M	4Pa	ISO 899-1
Tensile creep modulus, 1000h	4200 M	⁄IPa	ISO 899-1
Charpy impact strength, 23°C	60 kJ	J/m²	ISO 179/1eU
Charpy impact strength, -30°C	30 kJ	J/m²	ISO 179/1eU
Charpy notched impact strength, 23°C	10 kJ	J/m²	ISO 179/1eA
Charpy notched impact strength, -30°C	7 kJ	J/m²	ISO 179/1eA
Izod notched impact strength, 23°C	10 kJ	J/m²	ISO 180/1A
Izod notched impact strength, -30°C	10 kJ	J/m²	ISO 180/1A
Izod notched impact strength, -40°C	6 kJ	J/m²	ISO 180/1A
Izod impact strength, 23°C	45 kJ	J/m²	ISO 180/1U
Izod impact strength, -30°C	40 kJ	J/m²	ISO 180/1U
Izod impact strength, -40°C	30 kJ	J/m²	ISO 180/1U
Hardness, Rockwell, R-scale	115 -		ISO 2039-2
Poisson's ratio	0.35 -		

## Thermal properties

Melting temperature, 10°C/min	225 °C	ISO 11357-1/-3
Glass transition temperature, 10°C/min	65 °C	ISO 11357-1/-2
Temp. of deflection under load, 1.8 MPa	200 °C	ISO 75-1/-2
Temp. of deflection under load, 0.45 MPa	220 °C	ISO 75-1/-2
Coeff. of linear therm. expansion, parallel	41 E-6/K	ISO 11359-1/-2
Coeff. of linear therm. expansion, normal	110 E-6/K	ISO 11359-1/-2
Thermal conductivity of melt	0.26 W/(m K)	
Spec. heat capacity of melt	1860 J/(kg K)	

## Flammability

Burning Behav. at 1.5mm nom. thickn.	HB class	IEC 60695-11-10
Thickness tested	1.5 mm	IEC 60695-11-10
Oxygen index	20 %	ISO 4589-1/-2
Glow Wire Flammability Index, 3mm	700 °C	IEC 60695-2-12
Glow Wire Ignition Temperature, 3mm	775 °C	IEC 60695-2-13
FMVSS Class	B -	ISO 3795 (FMVSS 302)
Burning rate, Thickness 1 mm	<80 mm/min	ISO 3795 (FMVSS 302)

Revised: 2019-08-09 Page: 2 of 14



### THERMOPI ASTIC POLYESTER RESIN

### Electrical properties

Relative permittivity, 100Hz	3.8 -	IEC 62631-2-1
Relative permittivity, 1MHz	3.6 -	IEC 62631-2-1
Dissipation factor, 100Hz	100 E-4	IEC 62631-2-1
Dissipation factor, 1MHz	100 E-4	IEC 62631-2-1
Volume resistivity	>1E13 Ohm.m	IEC 62631-3-1
Surface resistivity	1E13 Ohm	IEC 62631-3-2
Electric strength	42 kV/mm	IEC 60243-1
Comparative tracking index	350 -	IEC 60112

### Other properties

Humidity absorption, 2mm	0.15 %	Sim. to ISO 62
Water absorption, 2mm	0.4 %	Sim. to ISO 62
Density	1370 kg/m³	ISO 1183
Density of melt	1140 kg/m³	

### Injection

Drying Recommended	yes	
Drying Temperature	120	°C
Drying Time, Dehumidified Dryer	2 - 4	h
Processing Moisture Content	≤0.04	%
Melt Temperature Optimum	250	°C
Min. melt temperature	240	°C
Max. melt temperature	260	°C
Mold Temperature Optimum	80	°C
Min. mould temperature	30	°C
Max. mould temperature	130	°C
Hold pressure range	≥60	MPa
Hold pressure time	3	s/mm
Back pressure	As low as	MPa
	possible	
Ejection temperature	170	°C

#### Characteristics

Additives Release agent

#### Additional Information

However we do not recommend temperature settings above 270°C

and residence times at 265°C should be below 10 minutes.

In case of longer residence times using hot-runners, for example after a shut-

down,

the complete system must be purged with glass reinforced Crastin® (type

Revised: 2019-08-09 Page: 3 of 14



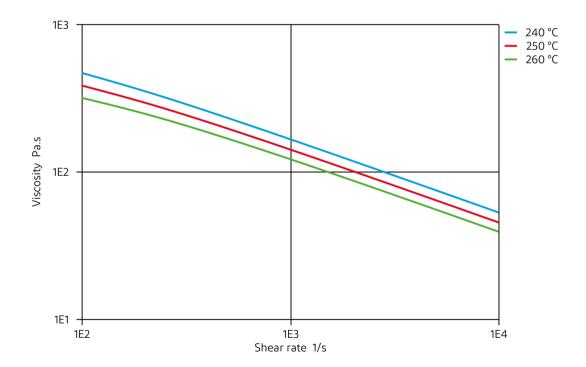
## THERMOPLASTIC POLYESTER RESIN

SK602/605) before starting up again.

For successful processing of Crastin® HR with hot-runners, care should be taken

to maintain a uniform temperature, avoid hot-spots and long residence times.

### Viscosity-shear rate

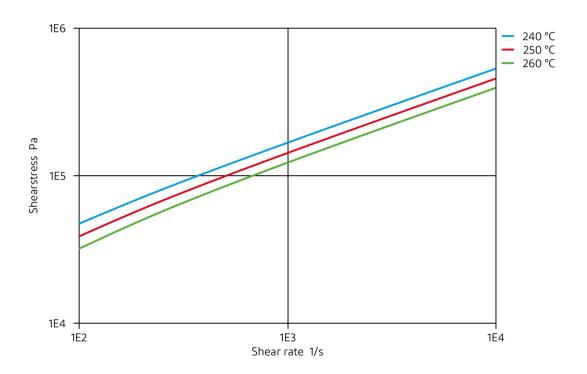


Revised: 2019-08-09 Page: 4 of 14



# THERMOPLASTIC POLYESTER RESIN

Shearstress-shear rate

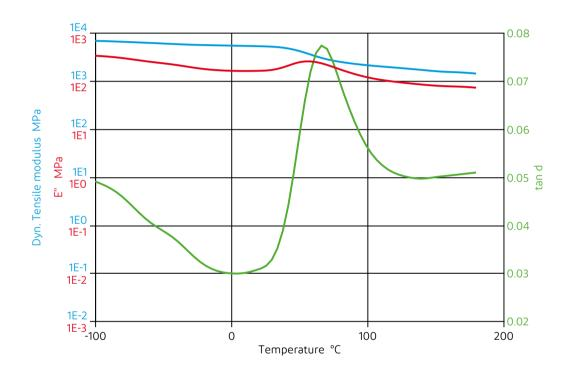


Revised: 2019-08-09 Page: 5 of 14



# THERMOPLASTIC POLYESTER RESIN

Dynamic Tensile modulus-temperature

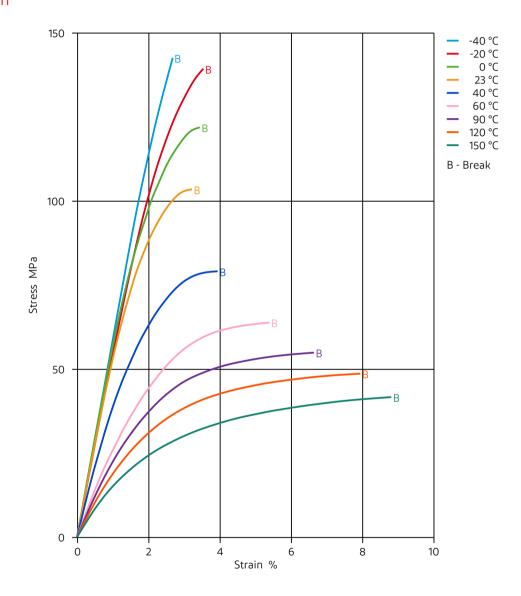


Revised: 2019-08-09 Page: 6 of 14



# THERMOPLASTIC POLYESTER RESIN

### Stress-strain

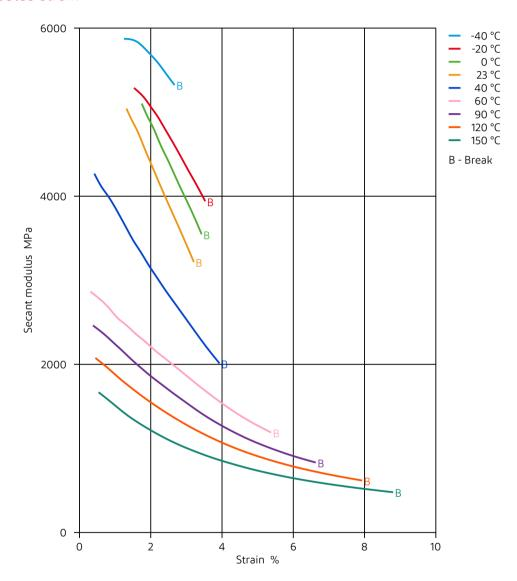


Revised: 2019-08-09 Page: 7 of 14



# THERMOPLASTIC POLYESTER RESIN

### Secant modulus-strain

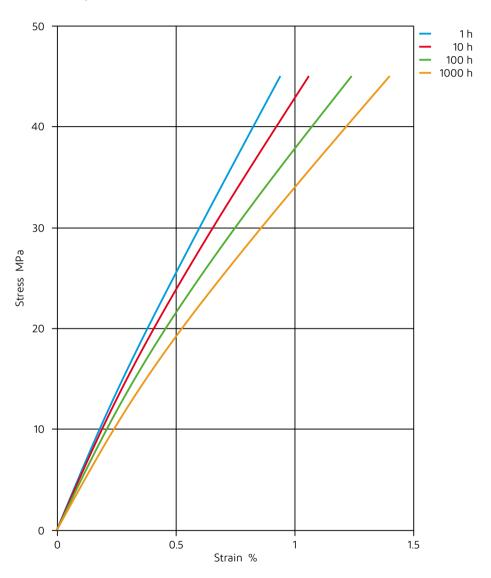


Revised: 2019-08-09 Page: 8 of 14



# THERMOPLASTIC POLYESTER RESIN

Stress-strain (isochronous) 23°C

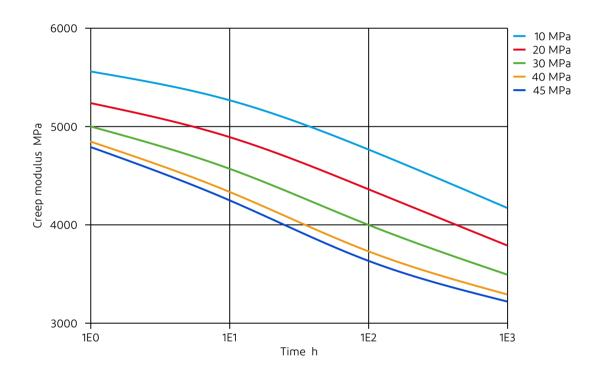


Revised: 2019-08-09 Page: 9 of 14



## THERMOPLASTIC POLYESTER RESIN

Creep modulus-time 23°C

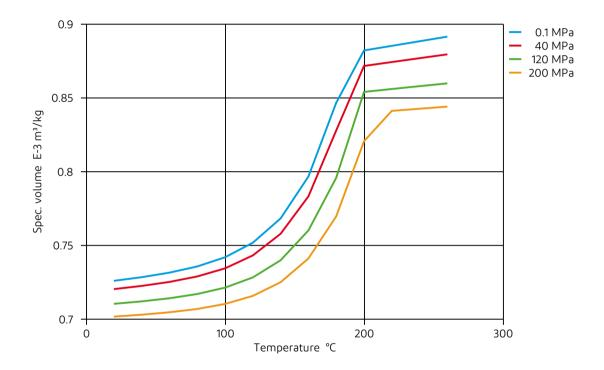


Revised: 2019-08-09 Page: 10 of 14



# THERMOPLASTIC POLYESTER RESIN

Specific volume-temperature (pvT)

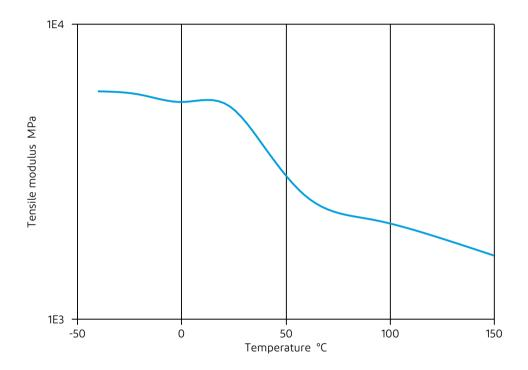


Revised: 2019-08-09 Page: 11 of 14



# THERMOPLASTIC POLYESTER RESIN

Tensile modulus-temperature



Revised: 2019-08-09 Page: 12 of 14



### THERMOPLASTIC POLYESTER RESIN

#### Chemical Media Resistance

#### Acids

- ✓ Acetic Acid (5% by mass), 23°C
- ✓ Citric Acid solution (10% by mass), 23°C
- ✓ Lactic Acid (10% by mass), 23°C
- X Hydrochloric Acid (36% by mass), 23°C
- X Nitric Acid (40% by mass), 23°C
- X Sulfuric Acid (38% by mass), 23°C
- X Sulfuric Acid (5% by mass), 23°C
- X Chromic Acid solution (40% by mass), 23°C

#### Bases

- X Sodium Hydroxide solution (35% by mass), 23°C
- ✓ Sodium Hydroxide solution (1% by mass), 23°C
- ✓ Ammonium Hydroxide solution (10% by mass), 23°C

#### **Alcohols**

- ✓ Isopropyl alcohol, 23°C
- ✓ Methanol. 23°C
- ✓ Ethanol, 23°C

### Hydrocarbons

- ✓ n-Hexane, 23°C
- ✓ Toluene, 23°C
- ✓ iso-Octane, 23°C

### Ketones

✓ Acetone, 23°C

#### Ethers

✓ Diethyl ether, 23°C

#### Mineral oils

- ✓ SAE 10W40 multigrade motor oil, 23°C
- **★** SAE 10W40 multigrade motor oil, 130°C
- X SAE 80/90 hypoid-gear oil, 130°C
- ✓ Insulating Oil, 23°C

#### Standard Fuels

- X ISO 1817 Liquid 1 E5, 60°C
- X ISO 1817 Liquid 2 M15E4, 60°C
- X ISO 1817 Liquid 3 M3E7, 60°C
- **X** ISO 1817 Liquid 4 M15, 60°C
- ✓ Standard fuel without alcohol (pref. ISO 1817 Liquid C), 23°C
- ✓ Standard fuel with alcohol (pref. ISO 1817 Liquid 4), 23°C
- ✓ Diesel fuel (pref. ISO 1817 Liquid F), 23°C
- ✓ Diesel fuel (pref. ISO 1817 Liquid F), 90°C
- X Diesel fuel (pref. ISO 1817 Liquid F), >90°C

Revised: 2019-08-09 Page: 13 of 14



### THERMOPI ASTIC POLYESTER RESIN

#### Salt solutions

- ✓ Sodium Chloride solution (10% by mass), 23°C
- ✓ Sodium Hypochlorite solution (10% by mass), 23°C
- ✓ Sodium Carbonate solution (20% by mass), 23°C
- ✓ Sodium Carbonate solution (2% by mass), 23°C
- ✓ Zinc Chloride solution (50% by mass), 23°C

#### Other

- ✓ Ethyl Acetate, 23°C
- X Hydrogen peroxide, 23°C
- ➤ DOT No. 4 Brake fluid, 130°C
- X Ethylene Glycol (50% by mass) in water, 108°C
- ✓ 1% nonylphenoxy-polyethyleneoxy ethanol in water, 23°C
- ✓ 50% Oleic acid + 50% Olive Oil, 23°C
- ✓ Water, 23°C
- X Water, 90°C
- ✓ Phenol solution (5% by mass), 23°C

#### Symbols used:

✓ possibly resistant

Defined as: Supplier has sufficient indication that contact with chemical can be potentially accepted under the intended use conditions and expected service life. Criteria for assessment have to be indicated (e.g. surface aspect, volume change, property change).

🗶 not recommended - see explanation

Defined as: Not recommended for general use. However, short-term exposure under certain restricted conditions could be acceptable (e.g. fast cleaning with thorough rinsing, spills, wiping, vapor exposure).

Revised: 2019-08-09 Page: 14 of 14

### dupont.com

The information set forth herein is furnished free of charge, is based on technical data that DuPont believes to be reliable, and represents typical values that fall within the normal range of properties. This information relates only to the specific material designated and may not be valid for such material used in combination with other materials or in other processes. It is intended for use by persons having technical skill, at their own discretion and risk. This information should not be used to establish specification limits nor used alone as the basis of design. Handling precaution information is given with the understanding that those using it will satisfy themselves that their particular conditions of use present no health or safety hazards and comply with applicable law. Since conditions of product use and disposal are outside our control, we make no warranties, express or implied, and assume no liability in connection with any use of this information. As with any product, evaluation under end-use conditions prior to specification is essential. Nothing herein is to be taken as a license to operate or a recommendation to infringe on patents.

CAUTION: Do not use DuPont materials in medical applications involving implantation in the human body or contact with internal body fluids or tissues unless the material has been provided from DuPont under a written contract or other acknowledgement that is consistent with the DuPont policy regarding medical applications and expressly acknowledges the contemplated use. For further information, please contact your DuPont representative.

DuPont's sole warranty is that our products will meet our standard sales specifications in effect at the time of shipment. Your exclusive remedy for breach of such warranty is limited to refund of purchase price or replacement of any product shown to be other than as warranted. TO THE FULLEST EXTENT PERMITTED BY APPLICABLE LAW, DUPONT SPECIFICALLY DISCLAIMS ANY OTHER EXPRESS OR IMPLIED WARRANTY OF FITNESS FOR A PARTICULAR PURPOSE, MERCHANTABILITY, OR NON-INFRINGEMENT. DUPONT DISCLAIMS LIABILITY FOR ANY SPECIAL, INCIDENTAL, OR CONSEQUENTIAL DAMAGES.