

THERMOPLASTIC POLYESTER RESIN

Common features of thermoplastic polyester resin include mechanical and physical properties such as stiffness and toughness, heat resistance, friction and wear resistance, excellent surface finishes and good colourability. Crastin® thermoplastic polyester resin has excellent electrical insulation characteristics and high arc-resistant grades are available. Many flame retardant grades have UL recognition (class V-0). Crastin® thermoplastic polyester resin typically has high chemical and heat ageing resistance.

The good melt stability of Crastin® thermoplastic polyester resin normally enables the recycling of properly handled production waste. If recycling is not possible, we recommend, as the preferred option, incineration with energy recovery (-24 kJ/g of base polymer) in appropriately equipped installations. For disposal, local regulations have to be observed.

Crastin® thermoplastic polyester resin typically is used in demanding applications in the electronics, electrical, automotive, mechanical engineering, chemical, domestic appliances and sporting goods industry.

Crastin® LW9030FR NC010 is a 30% glass fiber reinforced, flame retardant polybutylene terephthalate blend for injection moulding. It has improved surface aesthetics, excellent dimensional stability and low warpage characteristics.

Product information

Poisson's ratio

Resin Identification	PBT+ASA-GF30FR(17)		ISO 1043
Part Marking Code	>PBT+ASA-GF30)FR(17)<	ISO 11469
Rheological properties			
Melt mass-flow rate	14	g/10min	ISO 1133
Melt mass-flow rate, Temperature	250	°C	
Melt mass-flow rate, Load	5	kg	
Intrinsic viscosity	0.93		ISO 307, 1628
Moulding shrinkage, parallel	0.3		ISO 294-4, 2577
Moulding shrinkage, normal	0.8	%	ISO 294-4, 2577
Postmoulding shrinkage, normal, 48h at 80°C	0.25	%	ISO 294-4
Postmoulding shrinkage, parallel, 48h at 80°C	0.1	%	ISO 294-4
Typical mechanical properties			
Tensile modulus	10500	MPa	ISO 527-1/-2
Tensile stress at break, 5mm/min	120	MPa	ISO 527-1/-2
Tensile strain at break, 5mm/min	1.8	%	ISO 527-1/-2
Flexural strength	180	MPa	ISO 178
Tensile creep modulus, 1h	9500	MPa	ISO 899-1
Tensile creep modulus, 1000h	7400	MPa	ISO 899-1
Charpy impact strength, 23°C		kJ/m²	ISO 179/1eU
Charpy impact strength, -30°C		kJ/m²	ISO 179/1eU
Charpy notched impact strength, 23°C		kJ/m²	ISO 179/1eA
Charpy notched impact strength, -30°C	8	kJ/m²	ISO 179/1eA
Izod notched impact strength, 23°C		kJ/m²	ISO 180/1A
Izod notched impact strength, -30°C		kJ/m²	ISO 180/1A
Izod impact strength, 23°C		kJ/m²	ISO 180/1U
Izod impact strength, -30°C	35	kJ/m²	ISO 180/1U

Printed: 2024-09-04 Page: 1 of 9

0.34



THERMOPLASTIC POLYESTER RESIN

Thermal properties

Melting temperature, 10°C/min Glass transition temperature, 10°C/min Temperature of deflection under load, 1.8 MPa Temperature of deflection under load, 0.45 MPa Vicat softening temperature, 50°C/h 50N Coefficient of linear thermal expansion	224 120 190 220 150	°C °C °C	ISO 11357-1/-3 ISO 11357-1/-3 ISO 75-1/-2 ISO 75-1/-2 ISO 306 ISO 11359-1/-2
(CLTE), parallel Coefficient of linear thermal expansion (CLTE),		E-6/K	ISO 11359-1/-2
normal Thermal conductivity of melt Specific heat capacity of melt		W/(m K) J/(kg K)	ISO 22007-2 ISO 22007-4
RTI, electrical, 0.75mm RTI, electrical, 1.5mm	140 140	°C	UL 746B UL 746B
RTI, electrical, 3.0mm RTI, electrical, 6mm	140 140	°C	UL 746B UL 746B
RTI, impact, 0.75mm RTI, impact, 1.5mm RTI, impact, 3.0mm	125 125 130	°C	UL 746B UL 746B UL 746B
RTI, impact, 5.5mm RTI, impact, 6mm RTI, strength, 0.75mm	130 130 130	°C	UL 746B UL 746B UL 746B
RTI, strength, 1.5mm RTI, strength, 3.0mm	130 140	°C	UL 746B UL 746B
RTI, strength, 6mm	140	°C	UL 746B

Flammability

Tiarrinability			
Burning Behav. at 1.5mm nom. thickn.	V-0	class	IEC 60695-11-10
Thickness tested	1.5	mm	IEC 60695-11-10
UL recognition	yes		UL 94
Burning Behav. at thickness h	V-0	class	IEC 60695-11-10
Thickness tested	0.75	mm	IEC 60695-11-10
UL recognition	yes		UL 94
Burning Behav. 5V at thickness h	5VA	class	IEC 60695-11-20
Thickness tested	3	mm	IEC 60695-11-20
UL recognition	yes		UL 94
Oxygen index	27	%	ISO 4589-1/-2
Glow Wire Flammability Index, 0.4mm	960	°C	IEC 60695-2-12
Glow Wire Flammability Index, 0.75mm	960	°C	IEC 60695-2-12
Glow Wire Flammability Index, 1.0mm	960	°C	IEC 60695-2-12
Glow Wire Flammability Index, 1.5mm	960	°C	IEC 60695-2-12
Glow Wire Flammability Index, 2.0mm	960	°C	IEC 60695-2-12
Glow Wire Flammability Index, 3.0mm	960	°C	IEC 60695-2-12
Glow Wire Ignition Temperature, 0.75mm	775	°C	IEC 60695-2-13
Glow Wire Ignition Temperature, 0.4mm	775	°C	IEC 60695-2-12
Glow Wire Ignition Temperature, 1.0mm	800	°C	IEC 60695-2-13
Glow Wire Ignition Temperature, 1.5mm	800	°C	IEC 60695-2-13
Glow Wire Ignition Temperature, 2.0mm	800	°C	IEC 60695-2-13
Glow Wire Ignition Temperature, 3.0mm	875	°C	IEC 60695-2-13
Glow Wire Temperature, No Flame, 1mm	750	°C	IEC 60335-1

Printed: 2024-09-04 Page: 2 of 9



THERMOPLASTIC POLYESTER RESIN

Glow Wire Temperature, No Flame, 2mm Glow Wire Temperature, No Flame, 3mm FMVSS Class	775 850 DNI	-	IEC 60335-1 IEC 60335-1 ISO 3795 (FMVSS 302)
Electrical properties			,
Relative permittivity, 100Hz	3.9		IEC 62631-2-1
Relative permittivity, 1MHz	3.6		IEC 62631-2-1
Dissipation factor, 100Hz	25.5	E-4	IEC 62631-2-1
Dissipation factor, 1MHz	150	E-4	IEC 62631-2-1
Volume resistivity	>1E13	Ohm.m	IEC 62631-3-1
Surface resistivity	1E14	Ohm	IEC 62631-3-2
Electric strength	28	kV/mm	IEC 60243-1
Comparative tracking index	400		IEC 60112
Electric Strength, Short Time, 1mm	28	kV/mm	IEC 60243-1
Electric Strength, Short Time, 2mm	20	kV/mm	IEC 60243-1

Physical/Other properties

Humidity absorption, 2mm	0.21 %	Sim. to ISO 62
Water absorption, 2mm	0.72 %	Sim. to ISO 62
Density	1570 kg/m³	ISO 1183
Density of melt	1420 kg/m ³	

Injection

Drying Recommended	yes	
Drying Temperature	120	°C
Drying Time, Dehumidified Dryer	2 - 4	h
Processing Moisture Content	≤0.04	%
Melt Temperature Optimum	250	°C
Min. melt temperature	240	°C
Max. melt temperature	260	°C
Mold Temperature Optimum	80	°C
Min. mould temperature	30	°C
Max. mould temperature	130	°C
Hold pressure range	≥60	MPa
Hold pressure time	3	s/mm
Back pressure	As low as	MPa
·	possible	
Ejection temperature	170	°C

Characteristics

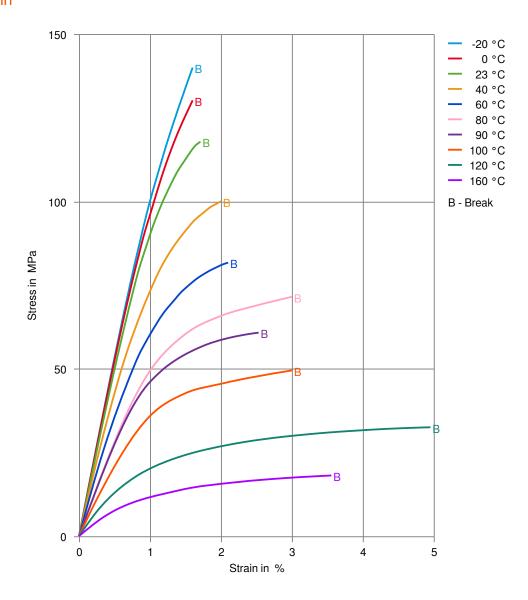
Additives Release agent, Flame retardant

Printed: 2024-09-04 Page: 3 of 9



THERMOPLASTIC POLYESTER RESIN

Stress-strain

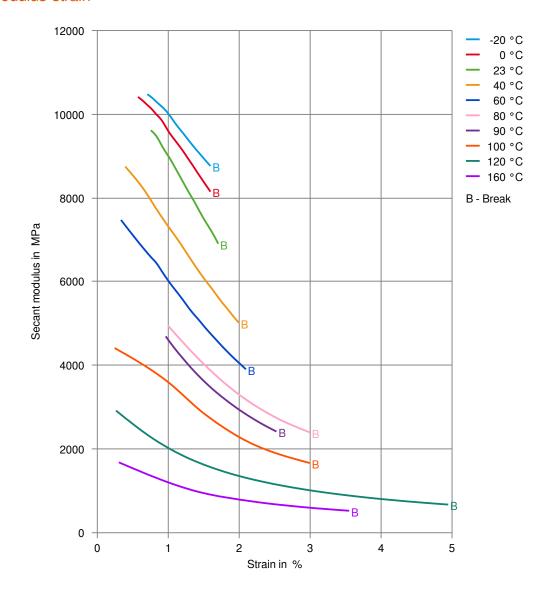


Printed: 2024-09-04 Page: 4 of 9



THERMOPLASTIC POLYESTER RESIN

Secant modulus-strain

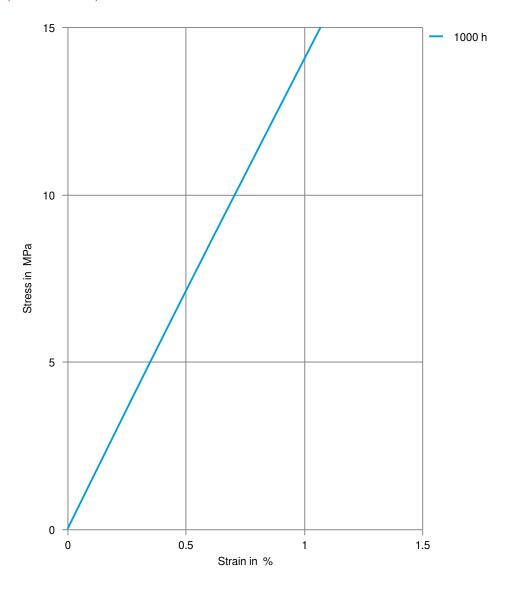


Printed: 2024-09-04 Page: 5 of 9



THERMOPLASTIC POLYESTER RESIN

Stress-strain (isochronous) 120°C

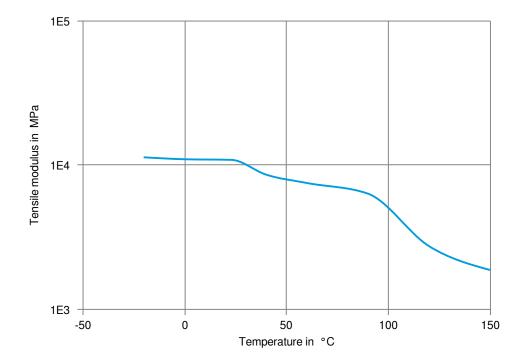


Printed: 2024-09-04 Page: 6 of 9



THERMOPLASTIC POLYESTER RESIN

Tensile modulus-temperature



Printed: 2024-09-04 Page: 7 of 9



THERMOPLASTIC POLYESTER RESIN

Chemical Media Resistance

Acids

- ✓ Acetic Acid (5% by mass), 23°C
- ✓ Citric Acid solution (10% by mass), 23°C
- ✓ Lactic Acid (10% by mass), 23°C
- X Hydrochloric Acid (36% by mass), 23°C
- X Nitric Acid (40% by mass), 23°C
- X Sulfuric Acid (38% by mass), 23°C
- X Sulfuric Acid (5% by mass), 23°C
- X Chromic Acid solution (40% by mass), 23°C

Bases

- X Sodium Hydroxide solution (35% by mass), 23°C
- ✓ Sodium Hydroxide solution (1% by mass), 23°C
- ✓ Ammonium Hydroxide solution (10% by mass), 23°C

Alcohols

- ✓ Isopropyl alcohol, 23°C
- ✓ Methanol, 23°C
- ✓ Ethanol, 23°C

Hydrocarbons

- ✓ n-Hexane, 23°C
- ✓ Toluene, 23°C
- ✓ iso-Octane, 23°C

Ketones

✓ Acetone, 23°C

Ethers

✓ Diethyl ether, 23°C

Mineral oils

- ✓ SAE 10W40 multigrade motor oil, 23°C
- X SAE 10W40 multigrade motor oil, 130°C
- X SAE 80/90 hypoid-gear oil, 130°C
- ✓ Insulating Oil, 23°C

Standard Fuels

- X ISO 1817 Liquid 1 E5, 60°C
- X ISO 1817 Liquid 2 M15E4, 60°C
- X ISO 1817 Liquid 3 M3E7, 60°C
- X ISO 1817 Liquid 4 M15, 60°C
- ✓ Standard fuel without alcohol (pref. ISO 1817 Liquid C), 23°C
- ✓ Standard fuel with alcohol (pref. ISO 1817 Liquid 4), 23°C
- ✓ Diesel fuel (pref. ISO 1817 Liquid F), 23°C
- ✓ Diesel fuel (pref. ISO 1817 Liquid F), 90°C
- ➤ Diesel fuel (pref. ISO 1817 Liquid F), >90°C

Salt solutions

- ✓ Sodium Chloride solution (10% by mass), 23°C
- ✓ Sodium Hypochlorite solution (10% by mass), 23°C

Printed: 2024-09-04 Page: 8 of 9



THERMOPLASTIC POLYESTER RESIN

- ✓ Sodium Carbonate solution (20% by mass), 23°C
- ✓ Sodium Carbonate solution (2% by mass), 23°C
- ✓ Zinc Chloride solution (50% by mass), 23°C

Other

- ✓ Ethyl Acetate, 23°C
- X Hydrogen peroxide, 23°C
- X DOT No. 4 Brake fluid, 130°C
- ➤ Ethylene Glycol (50% by mass) in water, 108°C
- √ 1% nonylphenoxy-polyethyleneoxy ethanol in water, 23°C
- ✓ 50% Oleic acid + 50% Olive Oil, 23°C
- ✓ Water. 23°C
- X Water, 90°C
- ✓ Phenol solution (5% by mass), 23°C

Symbols used:

✓ possibly resistant

Defined as: Supplier has sufficient indication that contact with chemical can be potentially accepted under the intended use conditions and expected service life. Criteria for assessment have to be indicated (e.g. surface aspect, volume change, property change).

x not recommended - see explanation

Defined as: Not recommended for general use. However, short-term exposure under certain restricted conditions could be acceptable (e.g. fast cleaning with thorough rinsing, spills, wiping, vapor exposure).

Printed: 2024-09-04 Page: 9 of 9

Revised: 2024-03-27 Source: Celanese Materials Database

NOTICE TO USERS: Values shown are based on testing of laboratory test specimens and represent data that fall within the standard range of properties for natural material. These values alone do not represent a sufficient basis for any part design and are not intended for use in establishing maximum, minimum, or ranges of values for specification purposes. Colourants or other additives may cause significant variations in data values. Properties of moulded parts can be influenced by a wide variety of factors including, but not limited to, material selection, additives, part design, processing conditions and environmental exposure. Other than those products expressly identified as medical grade (including by MT® product designation or otherwise), Celanese's products are not intended for use in medical or dental implants. Regardless of any such product designation, any determination of the suitability of a particular material and part design for any use contemplated by the users and the manner of such use is the sole responsibility of the users, who must assure themselves that the material as subsequently processed meets the needs of their particular product or use. To the best of our knowledge, the information contained in this publication is accurate; however, we do not assume any liability whatsoever for the accuracy and completeness of such information. The information contained in this publication should not be construed as a promise or guarantee of specific properties of our products. It is the sole responsibility of the users to investigate whether any existing patents are infringed by the use of the materials mentioned in this publication. Moreover, there is a need to reduce human exposure to many materials to the lowest practical limits in view of possible adverse effects. To the extent that any hazards may have been mentioned in this publication, we neither suggest nor guarantee that such hazards are the only ones that exist. We recommend that persons intending to rely on any recommendation or to use any e

© 2024 Celanese or its affiliates. All rights reserved. Celanese®, registered C-ball design and all other trademarks identified herein with ®, TM, SM, unless otherwise noted, are trademarks of Celanese or its affiliates. Fortron is a registered trademark of Fortron Industries LLC. KEPITAL is a registered trademark of Korea Engineering Plastics Company, Ltd.