

#### **HOSTAFORM®**

Chemical abbreviation according to ISO 1043-1: POM Molding compound ISO 29988- POM-K, M-GNR, 04-002 POM copolymer Easy flowing Injection molding type for precision molded parts and thin-walled molded parts with high rigidity, hardness and toughness; good chemical resistance to solvents, fuel and strong alkalis as well as good hydrolysis resistance; high resistance to thermal and oxidative degradation. Monomers and additives are listed in EU-Regulation (EU) 10/2011 FDA compliant according to 21 CFR 177.2470 UL-registration for all colours and a thickness more than 1.5 mm as UL 94 HB, temperature index UL 746 B electrical 110 °C, mechanical 90 °C. Burning rate ISO 3795 and FMVSS 302 < 75 mm/min for a thickness more than 1 mm. Ranges of applications: automotive engineering, precision engineering, electric and electronical industry, domestic appliances. FDA = Food and Drug Administration (USA) UL = Underwriters Laboratories (USA) FMVSS = Federal Motor Vehicle Safety Standard (USA)

Product information			
Resin Identification	POM		ISO 1043
Part Marking Code	>POM<		ISO 11469
Rheological properties			
Melt volume-flow rate	12	cm <sup>3</sup> /10min	ISO 1133
Temperature	190	°C	
Load	2.16	kg	
Moulding shrinkage, parallel	2.0	•	ISO 294-4, 2577
Moulding shrinkage, normal	1.8	%	ISO 294-4, 2577
Typical mechanical properties			
Tensile modulus	2900	MPa	ISO 527-1/-2
Tensile stress at yield, 50mm/min	65	MPa	ISO 527-1/-2
Tensile strain at yield, 50mm/min	9	%	ISO 527-1/-2
Nominal strain at break	28	%	ISO 527-1/-2
Flexural modulus	2750	MPa	ISO 178
Flexural stress at 3.5%	72	MPa	ISO 178
Tensile creep modulus, 1h	2500	MPa	ISO 899-1
Tensile creep modulus, 1000h	1300	MPa	ISO 899-1
Charpy impact strength, 23°C	200	kJ/m²	ISO 179/1eU
Charpy impact strength, -30 °C	200	kJ/m²	ISO 179/1eU
Charpy notched impact strength, 23°C	6.5	kJ/m²	ISO 179/1eA
Charpy notched impact strength, -30°C	6	kJ/m²	ISO 179/1eA
Ball indentation hardness, H 358/30		MPa	ISO 2039-1
Poisson's ratio	0.37 <sup>[C]</sup>		
[C]: Calculated			
Thermal properties			
Melting temperature, 10°C/min	166	°C	ISO 11357-1/-3
Temperature of deflection under load 1.8 MPa	106		ISO 75-1/-2

Melting temperature, 10°C/min	166 °C	ISO 11357-1/-3
Temperature of deflection under load, 1.8 MPa	106 °C	ISO 75-1/-2
Coefficient of linear thermal expansion	110 E-6/K	ISO 11359-1/-2
(CLTE), parallel		
Thermal conductivity of melt	0.155 W/(m K)	ISO 22007-2
Specific heat capacity of melt	2210 J/(kg K)	ISO 22007-4

Printed: 2024-09-06 Page: 1 of 9

Revised: 2024-07-16 Source: Celanese Materials Database



#### **HOSTAFORM®**

#### Flammability

Burning Behav. at 1.5mm nom. thickn.	HB cla	lass	IEC 60695-11-10
Thickness tested	1.5 mi	nm	IEC 60695-11-10
Burning Behav. at thickness h	HB cla	lass	IEC 60695-11-10
Thickness tested	3 mi	nm	IEC 60695-11-10
UL recognition	yes		UL 94

#### **Electrical properties**

Relative permittivity, 100Hz	4		IEC 62631-2-1
Relative permittivity, 1MHz	4		IEC 62631-2-1
Dissipation factor, 100Hz	20	E-4	IEC 62631-2-1
Dissipation factor, 1MHz	50	E-4	IEC 62631-2-1
Volume resistivity	1E12	Ohm.m	IEC 62631-3-1
Surface resistivity	1E14	Ohm	IEC 62631-3-2
Electric strength	35	kV/mm	IEC 60243-1
Comparative tracking index	600		IEC 60112

### Physical/Other properties

Humidity absorption, 2mm	0.2 %	Sim. to ISO 62
Water absorption, 2mm	0.65 %	Sim. to ISO 62
Density	1410 kg/m <sup>3</sup>	ISO 1183

### Injection

Drying Recommended	no
Drying Temperature	100 °C
Drying Time, Dehumidified Dryer	3-4 h
Processing Moisture Content	≤0.2 %
Melt Temperature Optimum	200 °C
Min. melt temperature	190 °C
Max. melt temperature	210 °C
Screw tangential speed	≤0.3 m/s
Mold Temperature Optimum	100 °C
Min. mould temperature	80 °C
Max. mould temperature	120 °C
Hold pressure range	60 - 120 MPa
Back pressure	4 MPa
Ejection temperature	130 °C

#### Characteristics

Additives Release agent

#### Additional information

Injection molding Preprocessing

General drying is not necessary due to low moisture absorption of the resin.

Printed: 2024-09-06 Page: 2 of 9

Revised: 2024-07-16 Source: Celanese Materials Database



#### **HOSTAFORM®**

In case of bad storage conditions (water contact or condensed water) the use of a recirculating air dryer (100 to 120  $^{\circ}$ C / max. 40 mm layer / 3 to 6 hours) is recommended.

Max. Water content 0,2 %

#### **Processing**

Standard injection moulding machines with three phase (15 to 25 D) plasticating screws will fit.

#### Postprocessing

Conditioning e.g. moisturizing is not necessary.

**Processing Notes** 

#### **Pre-Drying**

Drying is not normally required. If material has come in contact with moisture through improper storage or handling or through regrind use, drying may be necessary to prevent splay and odor problems.

#### Storage

The product can then be stored in standard conditions until processed.

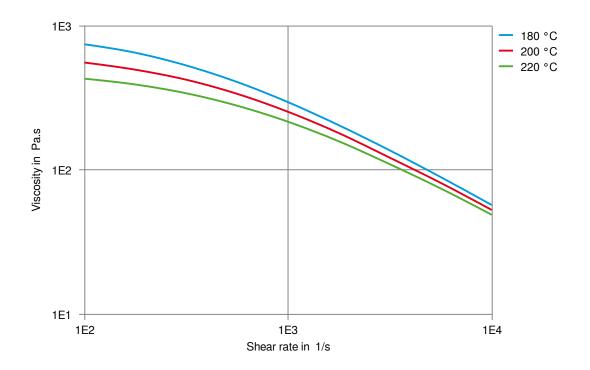
Printed: 2024-09-06 Page: 3 of 9

Revised: 2024-07-16 Source: Celanese Materials Database



**HOSTAFORM®** 

Viscosity-shear rate

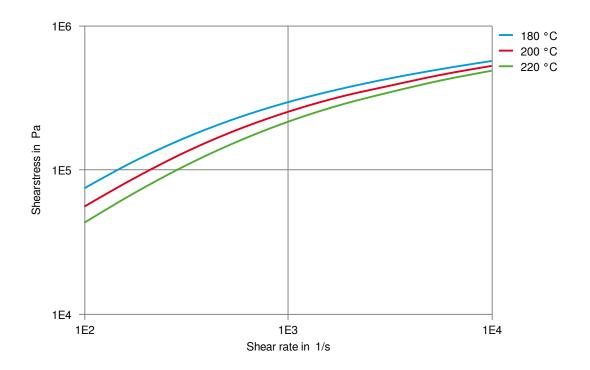


Printed: 2024-09-06 Page: 4 of 9



**HOSTAFORM®** 

Shearstress-shear rate

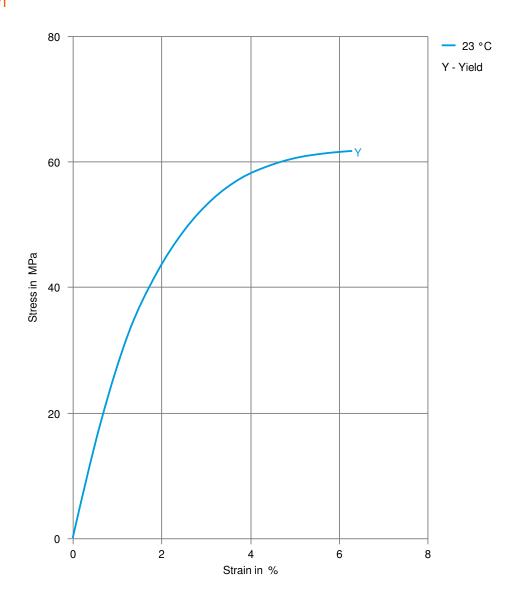


Printed: 2024-09-06 Page: 5 of 9



### **HOSTAFORM®**

#### Stress-strain

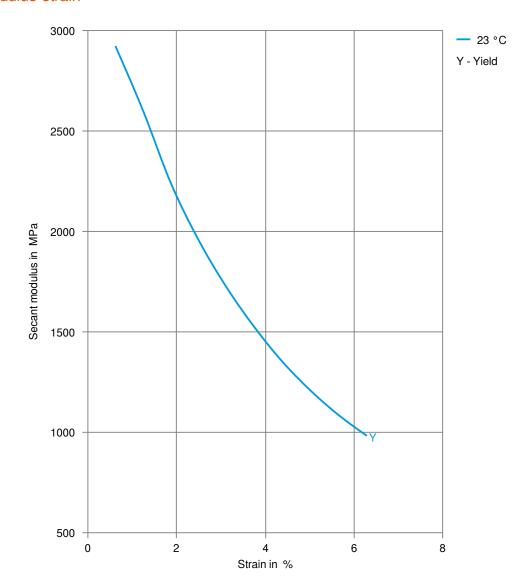


Printed: 2024-09-06 Page: 6 of 9



### **HOSTAFORM®**

#### Secant modulus-strain



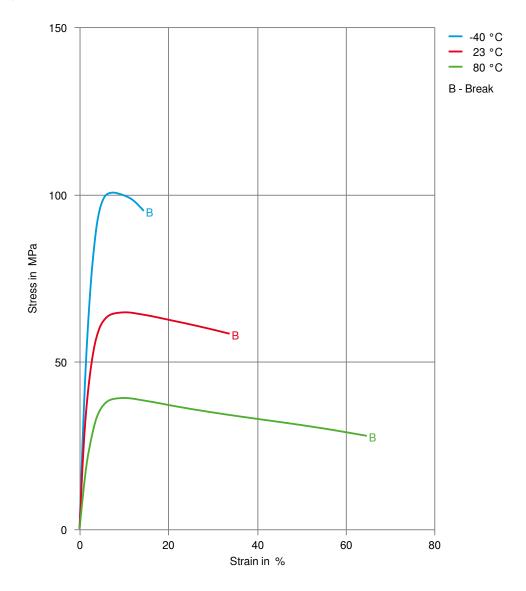
Printed: 2024-09-06 Page: 7 of 9

Revised: 2024-07-16 Source: Celanese Materials Database



### **HOSTAFORM®**

Stress-strain, 50mm/min

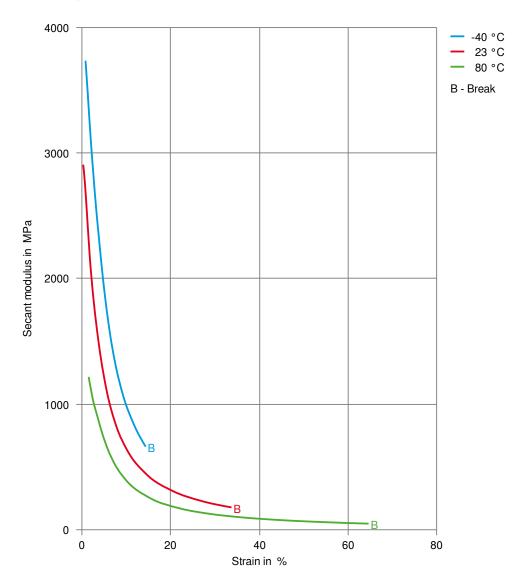


Printed: 2024-09-06 Page: 8 of 9



#### **HOSTAFORM®**

#### Secant modulus-strain, 50mm/min



Printed: 2024-09-06 Page: 9 of 9

Revised: 2024-07-16 Source: Celanese Materials Database

NOTICE TO USERS: Values shown are based on testing of laboratory test specimens and represent data that fall within the standard range of properties for natural material. These values alone do not represent a sufficient basis for any part design and are not intended for use in establishing maximum, minimum, or ranges of values for specification purposes. Colourants or other additives may cause significant variations in data values. Properties of moulded parts can be influenced by a wide variety of factors including, but not limited to, material selection, additives, part design conditions and environmental exposure. Other than those products expressly identified as medical grade (including by MT® product designation or otherwise), Celanese's products are not intended for use in medical or dental implants. Regardless of any such product designation, any determination of the suitability of a particular material and part design for any use contemplated by the users and the manner of such use is the sole responsibility of the users, who must assure themselves that the material as subsequently processed meets the needs of their particular product or use. To the best of our knowledge, the information contained in this publication is accurate; however, we do not assume any liability whatsoever for the accuracy and completeness of such information. The information contained in this publication should not be construed as a promise or guarantee of specific properties of our products. It is the sole responsibility of the users to investigate whether any existing patents are infringed by the use of the materials mentioned in this publication. Moreover, there is a need to reduce human exposure to many materials to the lowest practical limits in view of possible adverse effects. To the extent that any hazards may have been mentioned in this publication, we neither suggest nor guarantee that such hazards are the only ones that exist. We recommend that persons intending to rely on any recommendation or to use any equipment, pr

© 2024 Celanese or its affiliates. All rights reserved. Celanese®, registered C-ball design and all other trademarks identified herein with ®, TM, SM, unless otherwise noted, are trademarks of Celanese or its affiliates. Fortron is a registered trademark of Fortron Industries LLC. KEPITAL is a registered trademark of Korea Engineering Plastics Company, Ltd.